

Wind Turbine Performance, Control and Design AME 40530

Robert C. Nelson and Thomas C. Corke

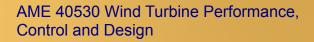
Lecture #1 Introduction



Course Description

This course will present the fundamental concepts and theories that can be used to design an efficient wind turbine.

- Introduction
- Wind regimes
- Aerodynamic modeling of wind turbines
- Rotor design considerations
- Wind turbine control
- Technology to improve wind turbine efficiency
- Wind Farms





Learning Objectives

Understand how to characterize the properties of the wind resource from which the power is to be extracted.

- Understand how to predict the performance of a wind turbine using Blade Element/momentum theory.
- Understand the blade design features and aerodynamics that yields an efficient rotor.



FlowP

Learning Objectives Continued

Understand how to use distributed active control to enhance turbine performance.

- For increased energy capture.
- For reducing unwanted blade loading.
- To allow blade weight reductions.
- Understand how rotor design considerations influence the wind turbine performance.
- Understand technical and economic issues related to wind turbines and wind farms.



FlowPA

Lecture # 1 Outline

Brief History of Wind Turbines.

- Modern Wind Turbine Development 1980s to present day.
- What are the Challenges facing the Wind Power Industry.



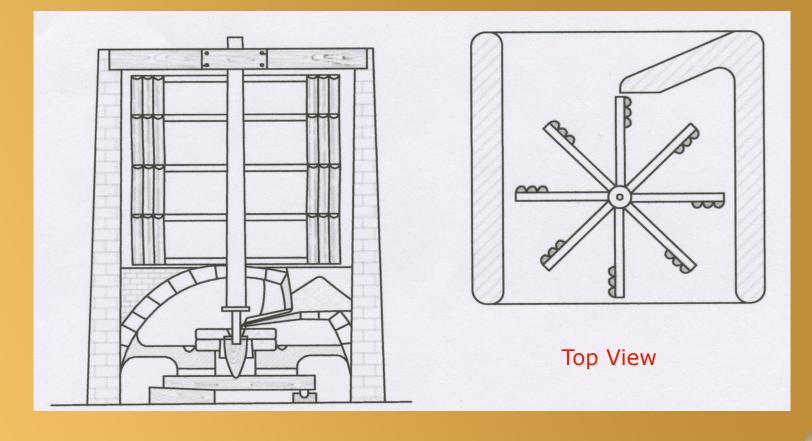
History of the Wind Turbines

- Transforming the kinetic energy of the wind to useful mechanical power dates back to antiquity.
 - Wind energy using a wind turbine along with the energy of flowing water and a water wheel are two of the oldest power sources used by humankind.
 - It is difficult to determine a precise historical date for the earliest use of wind energy. There is however evidence that the Persians used vertical axis wind machines in 1700 B.C. in the region of Iraq and Iran with wind powered scoops to irrigate farm land.
 - In 700 AD the Persian vertical axis wind mill was widely use in the Middle East and Central Asia and they spread to China.

Ref. 1




Persian Vertical Axis Wind Turbine



Ref. 1





Figures a Martical avis windmill in Afahanistan 1077 concernation status /2/

Ref. 1




History - Continued

Wind Turbines.

The first evidence of windmills in China is found in a document in 1219AD. The windmill was similar to the Persian design and was used for grinding corn and pumping water.

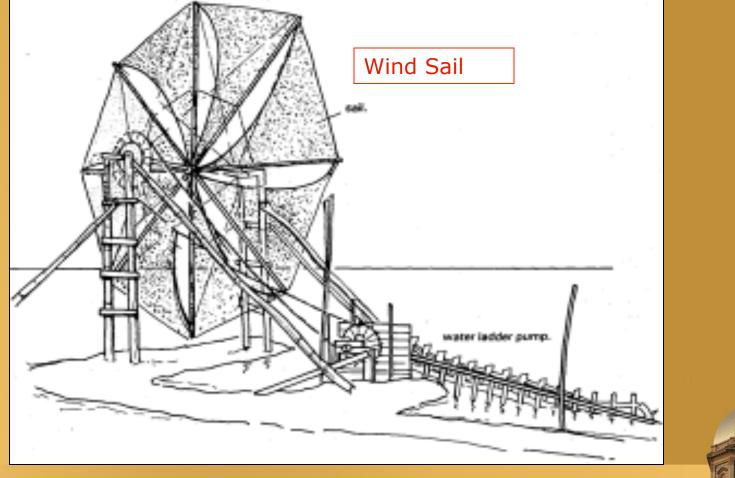


Chinese Vertical Axis Wind Mill





Chinese Horizontal Axis Wind Turbine used for Irrigation





FlowPA

History - Continued

Wind Turbines.

- One difference between the Persian and Chinese windmills was the use of sails that adjusted themselves to the wind direction.
- Horizontal axis windmills were widely used in the southeastern area of China in 1368-1644 AD.



FlowPA

History - Continued

Wind Turbines.

In 1185 the first historical references to a horizontal axis windmill appears in Europe (Yorkshire, England). It is thought that the Roman water wheel provided the insight to change from a vertical to horizontal axis wind turbine.



FlowPA


History - Continued

The Post mill (Horizontal axis windmill)

 The first post mill design appears in 1270 AD in Canterbury, England. This design incorporated blades attached to a horizontal shaft that used a wooden cog-and-ring gears to translate the motion of the horizontal shaft to a vertical rotation of the grindstone.

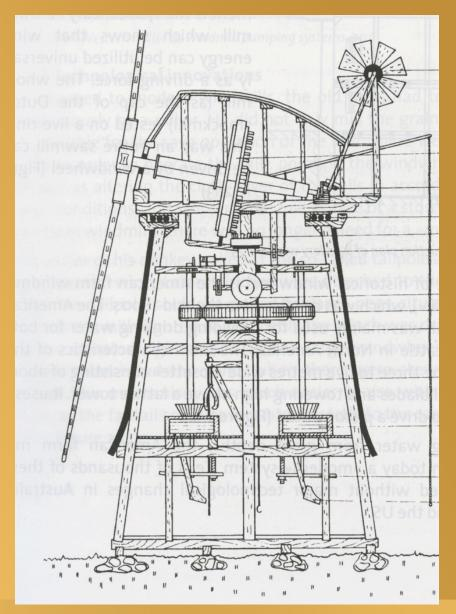


Post mill



This design incorporated blades attached to a horizontal shaft that used a wooden cog-and-ring gears to translate the motion of the horizontal shaft to a vertical rotation of the grindstone. The miller could manually rotate the post mill into the wind.







History - Continued

The Smock and Tower mill

- The smock mill was named for its resemblance article of clothing called a smocking. These mills were mainly found in the Netherlands.
- Improvements in the design includes a fixed base that held the milling equipment and a rotatable cap the held roof, sails, windshaft and brake wheel.
- This design allowed taller mill than the post mill.










COLLEGE OF ENGINEERING






In the 1750s John Smeaton was the first scientist to develop mathematical models to predict wind mill efficiency. He also showed that the wind turbine blades had to be twisted to get the best efficiency.

John Smeaton




James Blyth

The first Vertical Axis wind turbine used to produce electricity was in 1887. Scottish Professor James Blyth from Glasgow, Scotland designed a 12kW turbine with a 17m diameter and was 18m in height





History of Wind Energy



Charles Brush (1849-1929)

 One of the founders of the American electrical Industry.

Invented:


- Wind turbine for Electric Power
- an efficient DC dynamo used in a public grid,
- an efficient method for manufacturing lead-acid batteries
- Brush Electric merged with Edison Electric under the name of General Electric Co. (GE)



Brush Windmill (U.S. 1887)

First automatically operating wind turbine for electricity generation.

- 50 ft. diameter
- 144 blades made of cedar
- Operated for 20 years
- 12kW power rating





Paul la Cour (Denmark 1897)



Paul la Cour (1846-1908)

AME 40530 Wind Turbine Performance, Control and Design Originally trained as a meteorologist

- One of the pioneers of modern aerodynamics
 - Built his own wind tunnel
- Concerned with the storage of energy
 - Used electricity from his wind turbines for electrolysis to produce hydrogen for gas lights
- Founded Soc. Wind Electricians (1905)



La Cour Wind Turbines 1897




Two test wind turbines at Askov Folk High School, Askov Denmark

Had to replace the windows of several buildings <u>several</u> <u>times</u> when the hydrogen exploded.



Johannes Juul (Denmark 1950s)

- One of the first students of la Cour in 1904 course on "Wind Electricians"
- Pioneer developer of world's first AC wind turbine (Vester Egesborg, Denmark)
- 200 kW Gedser wind turbine (1956) was pioneering design for modern wind turbines
 - Stall control
 - Emergency braking
- Operated for 11 years without maintenance
- Refurbished in 1975 at request of NASA to provide data for U.S. wind energy program.



FlowPAC

In 1941 the first megawatt wind turbine connected to an electrical distribution system was installed in Vermont. Wind turbine only operated for 1,100hours before a blade failed.

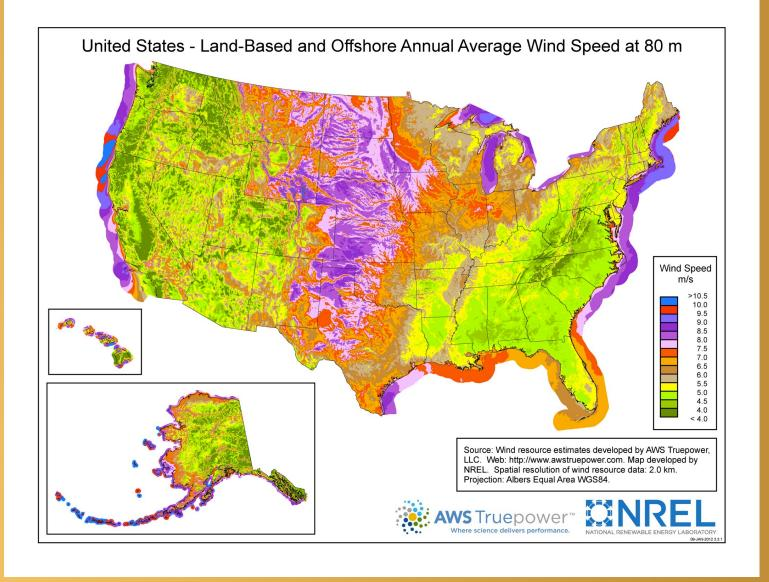


Smith-Putman Wind Turbine

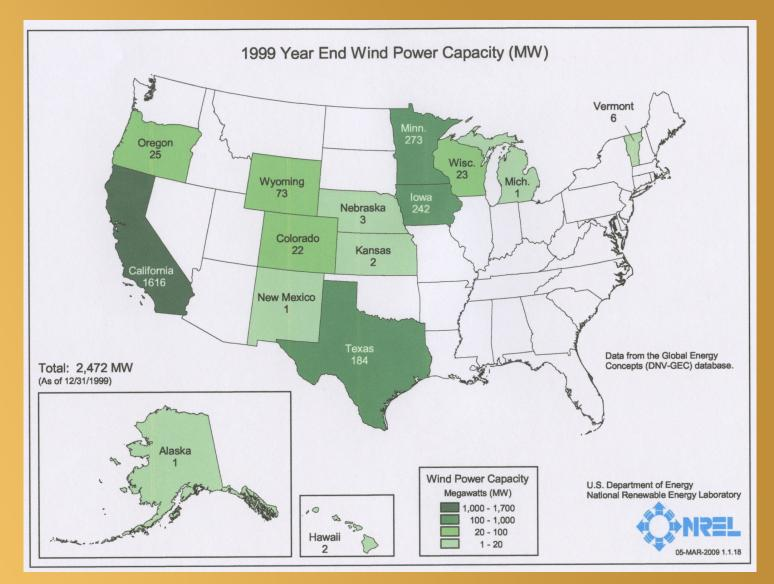


Growth of Wind Power in the USA 1980 - 2012



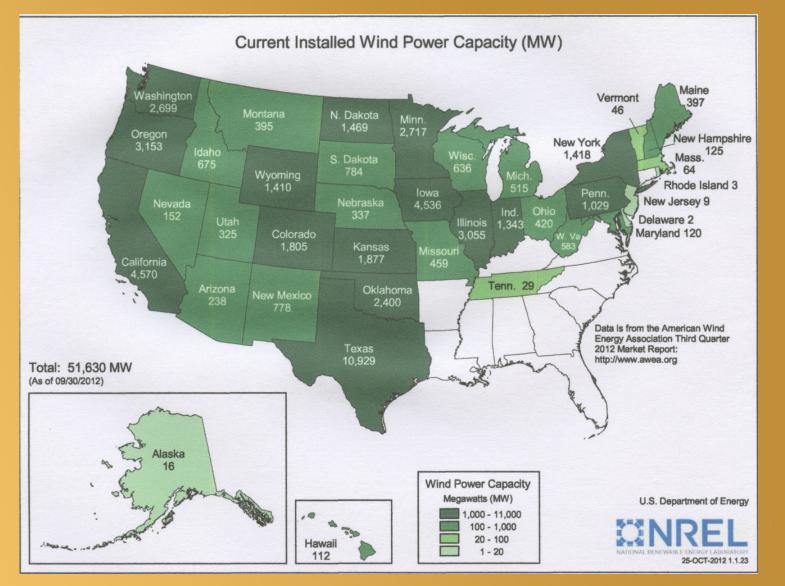














Challenges For Wind Energy Industry

- The major challenges of this century will be to provide enough energy, water and food without harming the environment and depleting these resources for future generations.
- Renewal energy sources such as wind and solar energy must play a more important role in our energy future.
- Today wind power only contributes about 2% of the electrical power generated in the United States, however our country has excellent wind resources that potentially could provide up to 20% our electrical power need.
- The next generation wind turbines must improve their efficiency, lower the acquisition cost, improved reliability and have a cost /kWh that is competitive with fossil fuel electric power plants.



Questions



Grading

Homework problems will be assigned on a weekly basis.

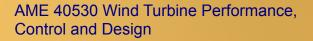
□ Grade Distribution

 Examinations (2) @25% each
 50%

 Homework
 10%

 Projects 20 % each
 40%

 Total
 100%





Examination Schedule

Examination # 1
Examination # 2
Project # 1
Project # 2

February 27, 2013 April 21, 2013 Due April 7, 2013 Due by 5:00pm May 1, 2013

FlowPAC





Projects

Project # 1 - Develop a computer code that can be used to estimate the performance of a wind turbine.

Project # 2 - You will be given information on the wind characteristics of a given region that is to be developed for a wind farm. Knowing the wind information your task is to design the lowest cost wind turbine for the proposed wind farm. You will be given cost models that are based on wind turbine geometry.

