# Harmony in High Speed Combustion

Joseph M. Powers,

Professor and Associate Chair,

Department of Aerospace and Mechanical Engineering,

Department of Applied and Computational Mathematics and Statistics

(concurrent)

University of Notre Dame, Notre Dame, Indiana

ACMS Applied Math Seminar

5 February 2015





#### **Acknowledgments**

- Christopher M. Romick, Ph.D. candidate, ND-AME
- Tariq D. Aslam, Technical Staff Member, LANL
- Romick, Aslam, Powers, 2012, The effect of diffusion on the dynamics of unsteady detonation, *Journal of Fluid Mechanics*, 699:453-464.
- Romick, Aslam, Powers, 2013, On the resolution necessary to capture dynamics of unsteady detonation, 51st AIAA Aerospace Sciences Meeting and Exhibit, AIAA 2013-0887.
- Romick, Aslam, Powers, 2015, Verified and validated calculation of unsteady dynamics of viscous hydrogen-air detonation,
   Journal of Fluid Mechanics, to appear.


#### **Verification and Validation Overview**

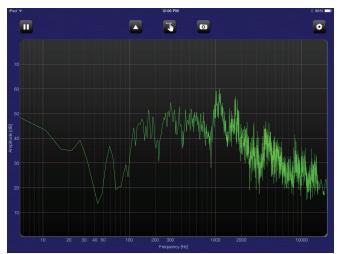
- We will consider here *verification* and *validation* of a tough multi-scale problem using *Direct Numerical Modeling* which captures both coarse and fine scales.
- One key algorithm is the Wavelet Adaptive Multiresolution
   Method (WAMR), one of the main codes in the University of
   Notre Dame-led Center for Shock Wave Processing of
   Advanced Materials (C-SWARM), a NNSA-supported PSAAP II
   Center.
- C-SWARM is in Year 1 of a five-year project to prepare for scientific computing in an exascale environment of challenging multi-scale shock physics problems.

#### Verification and Validation Overview, cont.

- Joint effort with Notre Dame, Indiana U., and Purdue U.
- Our problem is shocking mechanically pre-activated pressed metallic powders to synthesize new metallic structures.
- We will develop verified and validated predictive codes prepared for an exascale environment.
- The WAMR code, in development at Notre Dame for 20 years,
   will be used today on a different problem.

### **Disharmony in High Speed Combustion**



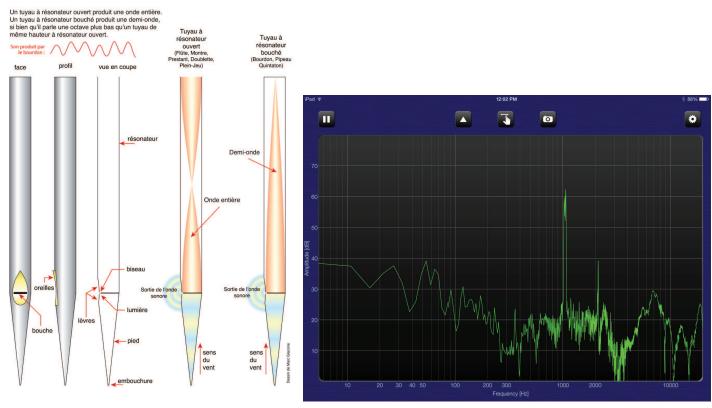


https://www.youtube.com/watch?v=rYxsilgRxi4 Prof. Frank Lu, University of Texas-Arlington.

Described as "25 Hz," but there is acoustic energy present across the frequency spectrum. Disorder.


#### Harmony: Organ Pipe Resonance

#### Comment se produit le son dans un tuyau d'orgue. LE TUYAU À BOUCHE



 $a/\ell \sim 1000$  Hz. Higher order harmonic at 2000 Hz. Order.

## **Harmony in Low Speed Combustion?**



http://www.youtube.com/watch?v=w5zWkSuYflY Order.

#### **Motivation**

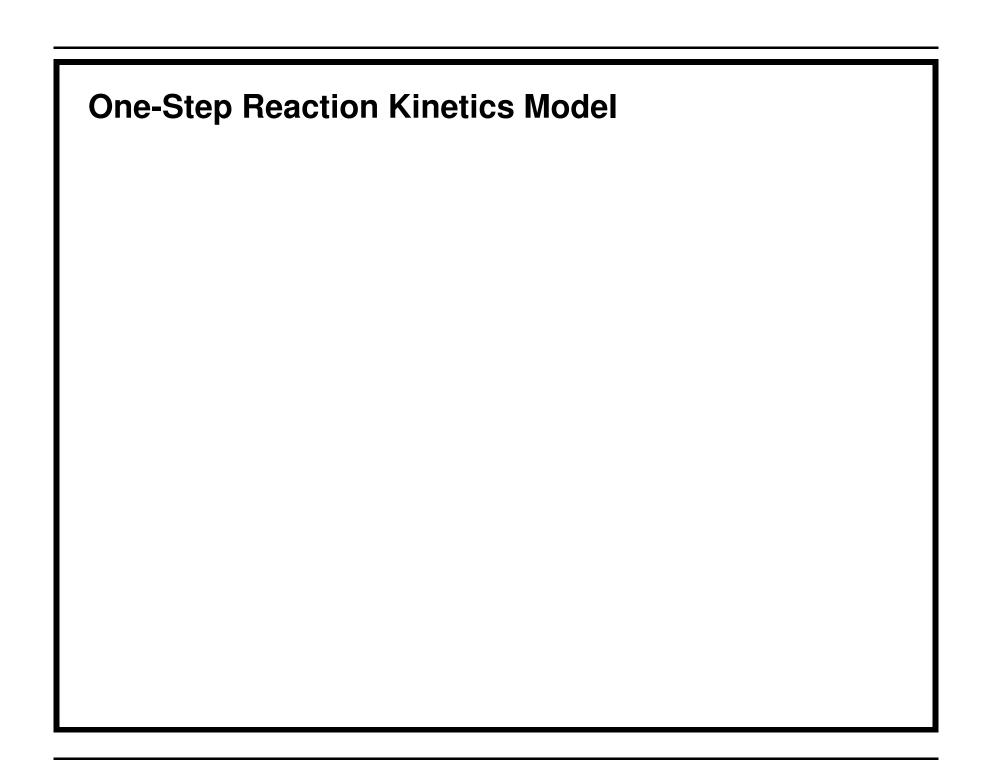
- Combustion dynamics are influenced by various balances of advection, reaction, and diffusion.
- Depending on physical flow conditions, one may observe and predict simple structures, patterned harmonic structures, or chaotic structures.
- Often, the critical balance is between advection and reaction with diffusion serving as only a small perturbation.
- Near stability thresholds, diffusion can play a determining role.
- Full non-linear dynamics can induce complex behavior.
- Extreme care may or may not be needed in numerical simulation to carefully capture the multi-scale physics.

#### Introduction

- Standard result from non-linear dynamics: small scale phenomena can influence large scale phenomena and vice versa.
- What are the risks of using models which ignore diffusion (Euler vs. Navier-Stokes)?
- Might there be risks in using implicit time-advancement, numerical viscosity, LES, and turbulence modeling, all of which introduce *nonphysical diffusion* to filter small scale physical dynamics?

#### **Introduction-Continued**

- Powers & Paolucci (AIAA J, 2005) studied the reaction length scales of inviscid H<sub>2</sub>-O<sub>2</sub> detonations and found the finest length scales on the order of sub-microns to microns and the largest on the order of centimeters for atmospheric ambient pressure.
- This range of scales must be resolved to capture the dynamics.
- In a one-step kinetic model only a single length scale is induced compared to the multiple length scales of detailed kinetics.
- We examine i) a simple one-step model and ii) a detailed model appropriate for hydrogen.



# One-Dimensional Unsteady Compressible Reactive Navier-Stokes Equations

$$\frac{\partial \rho}{\partial t} + \frac{\partial}{\partial x} (\rho u) = 0,$$

$$\frac{\partial}{\partial t} (\rho u) + \frac{\partial}{\partial x} (\rho u^2 + P - \tau) = 0,$$

$$\frac{\partial}{\partial t} \left( \rho \left( e + \frac{u^2}{2} \right) \right) + \frac{\partial}{\partial x} \left( \rho u \left( e + \frac{u^2}{2} \right) + j^q + (P - \tau) u \right) = 0,$$

$$\frac{\partial}{\partial t} (\rho Y_B) + \frac{\partial}{\partial x} (\rho u Y_B + j_B^m) = \rho r.$$

Equations are transformed to a steady moving reference frame.

#### **Constitutive Relations**

$$\begin{split} P &= \rho RT, \\ e &= \frac{p}{\rho \left( \gamma - 1 \right)} - q Y_B, \\ r &= H(P - P_s) a \left( 1 - Y_B \right) e^{-\frac{\tilde{E}}{p/\rho}}, \\ j_B^m &= -\rho \mathcal{D} \frac{\partial Y_B}{\partial x}, \\ \tau &= \frac{4}{3} \mu \frac{\partial u}{\partial x}, \\ j^q &= -k \frac{\partial T}{\partial x} + \rho \mathcal{D} q \frac{\partial Y_B}{\partial x}. \end{split}$$

with 
$$D=10^{-4}\frac{\text{m}^2}{\text{s}}, k=10^{-1}\frac{\text{W}}{\text{mK}}, \text{ and } \mu=10^{-4}\frac{\text{Ns}}{\text{m}^2}, \text{ so for } \rho_o=1\frac{\text{kg}}{\text{m}^3}, Le=Sc=Pr=1.$$

#### **Case Examined**

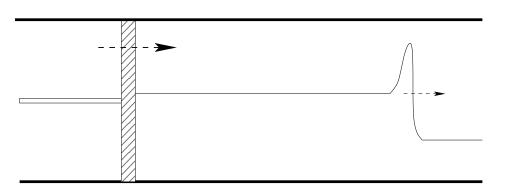
Let us examine this one-step kinetic model with:

- $\bullet$  a fixed reaction length,  $L_{1/2}=10^{-6}$  m, which is similar to that of H2-O2.
- a fixed the diffusion length,  $L_{\mu}=10^{-7}$  m; mass, momentum, and energy diffusing at the same rate.
- $\bullet$  an ambient pressure,  $P_o=101325$  Pa, ambient density,  $\rho_o=1~{\rm kg/m^3,\,heat\,\,release}~q=5066250~{\rm m^2/s^2,\,and}$   $\gamma=6/5.$

#### **Numerical Method**

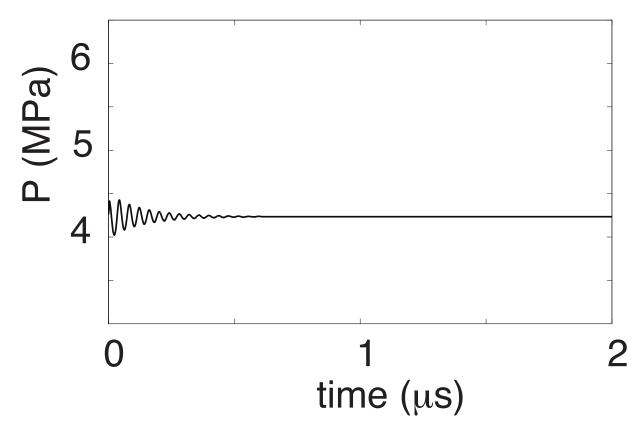
- Finite difference, uniform grid  $\left(\Delta x = 2.50\times 10^{-8}~\text{m}, N = 8001, L = 0.2~\text{mm}\right).$
- Computation time = 192 hours for  $10~\mu s$  on an AMD 2.4 GHz with 512 kB cache.
- A point-wise method of lines aproach was used.
- Advective terms were calculated using a combination of fifth order WENO and Lax-Friedrichs.
- Sixth order central differences were used for the diffusive terms.
- Temporal integration was accomplished using a third order Runge-Kutta scheme.

# **Physical Piston Problem**



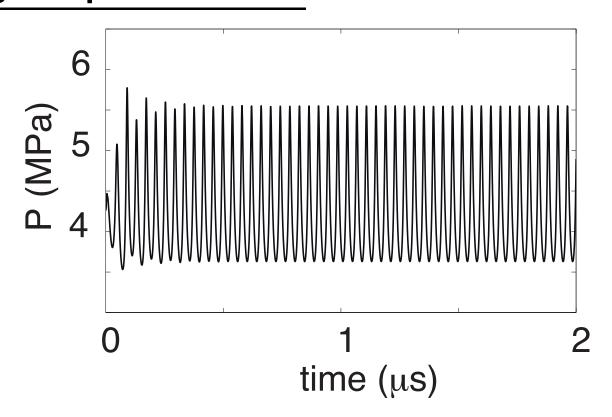
- Initialized with inviscid
   ZND solution.
- Moving frame travels at the CJ velocity.
- Integrated in time for long time behavior.



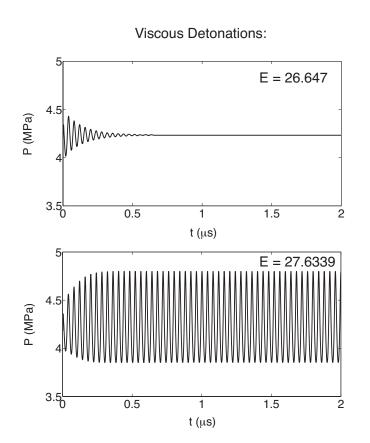


At Higher Activation Energy, Fundamental Harmonic Due to Balance Between Reaction and Advection Between Lead Shock and End of Reaction Zone:

An Organ Pipe Resonance

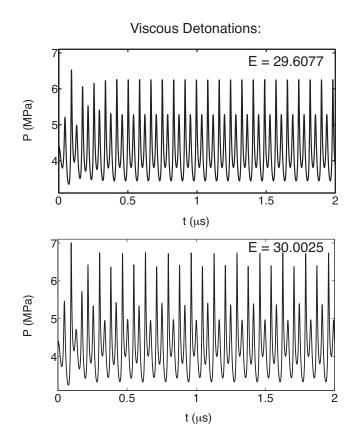


### **Diffusion Delays Transition to Instability**



- $\bullet$  Lee and Stewart revealed for  $E < 25.26 \ {\rm the \ steady \ ZND}$  wave is linearly stable.
- For the inviscid case Henrick et al. found the stability limit at  $E_0 = 25.265 \pm 0.005$ .
- In the viscous case E=26.647 is still stable; however, above  $E_0\approx 27.1404$  a period-1 limit cycle can be realized.

#### **Period-Doubling Phenomena Predicted**



- As in the inviscid limit the viscous case goes through a period-doubling phase.
- ullet For the inviscid case the period-doubling began at  $E_1 pprox 27.2.$
- In the viscous case the beginning of this period doubling is delayed to  $E_1 \approx 29.3116$ .

#### **Diffusion Delays Transition to Chaos**

- In the inviscid limit, the point where bifurcation points accumulate is found to be  $E_{\infty} \approx 27.8324$ .
- For the viscous case,  $L_{\mu}/L_{1/2}=1/10$ , the accumulation point is delayed until  $E_{\infty}\approx 30.0411$ .
- $\bullet$  For E>30.0411, a region exists with many relative maxima in the detonation pressure; it is likely the system is in the chaotic regime.

### **Approximations to Feigenbaum's Constant**

$$\delta_{\infty} = \lim_{n \to \infty} \delta_n = \lim_{n \to \infty} \frac{E_n - E_{n-1}}{E_{n+1} - E_n}$$

Feigenbaum predicted  $\delta_{\infty} \approx 4.669201$ .

	Inviscid	Inviscid	Viscous	Viscous
$\overline{n}$	$E_n$	$\delta_n$	$E_n$	$\delta_n$
0	25.2650	-	27.1404	-
1	27.1875	3.86	29.3116	3.793
2	27.6850	4.26	29.8840	4.639
3	27.8017	4.66	30.0074	4.657
4	27.82675	-	30.0339	-

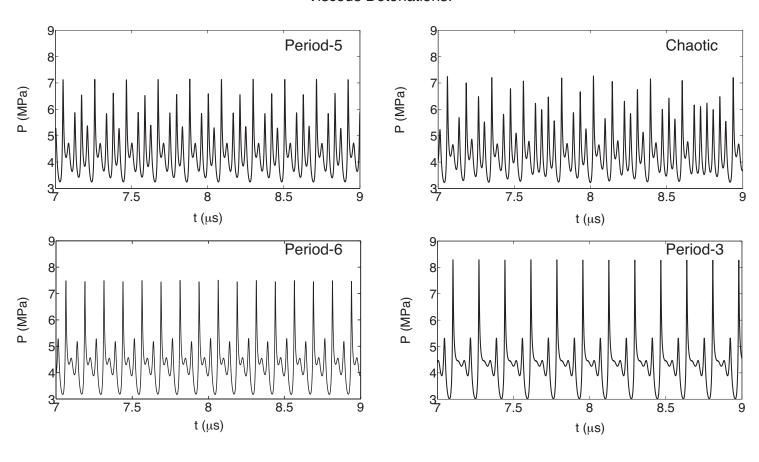
### **Similar Behavior to Logistics Map:**

$$x_{n+1} = rx_n(1 - x_n)$$

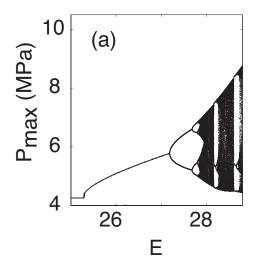
- The period-doubling behavior and transition to chaos predicted in both the viscous and inviscid limit have striking similarilities to that of the logistic map.
- Within the chaotic region, there exist pockets of order.
- Periods of 5, 6, and 3 are found within this region.

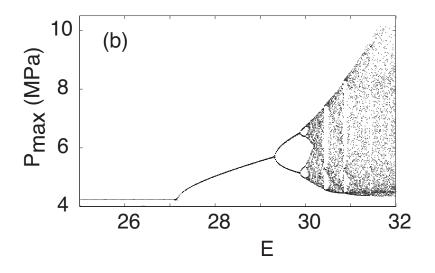
#### **Chaos and Order**

#### Viscous Detonations:



## Diffusion Delays Instability: Bifurcation Diagram

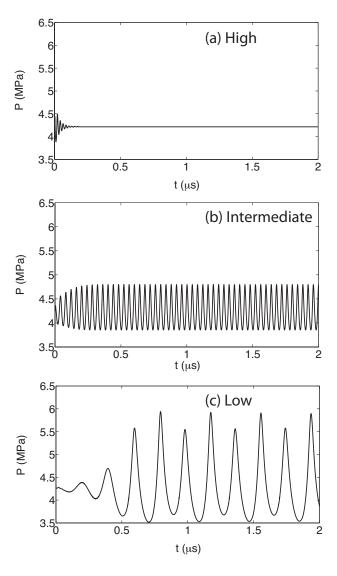




a) no diffusion

b) diffusion

## Diminishing Diffusion De-Stabiliizes (E=27.6339)



- The system undergoes transition from a stable detonation to a period-1 limit cycle, to a period-2 limit cycle.
- The amplitude of pulsations increases.
- The frequency decreases.

#### **Harmonic Analysis - PSD**

- Harmonic analysis can be used to extract the multiple frequencies of a signal
- The discrete one-sided mean-squared amplitude Power Spectral Density (PSD)
   for the pressure was used

$$\Phi_d(0) = \frac{1}{N^2} |P_o|^2,$$

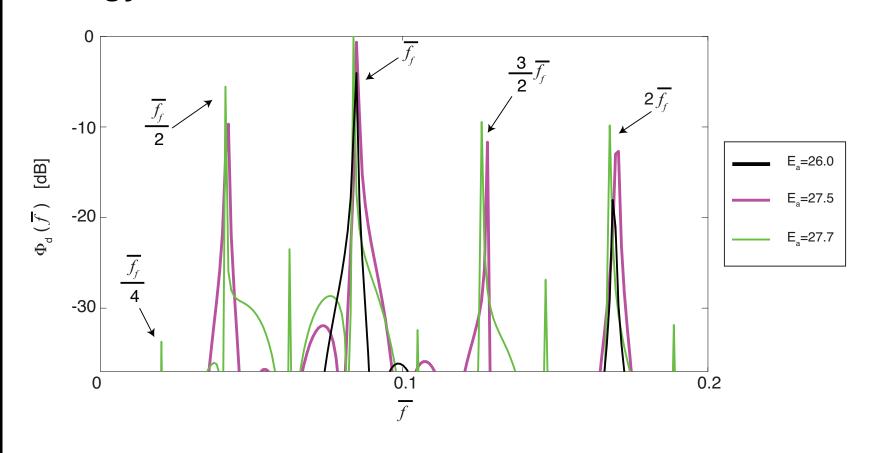
$$\Phi_d(\bar{f}_k) = \frac{2}{N^2} |P_k|^2, \qquad k = 1, 2, \dots, (N/2 - 1),$$

$$\Phi_d(N/2) = \frac{1}{N^2} |P_{N/2}|^2,$$

where  $P_k$  is the standard discrete Fourier Transform of p,

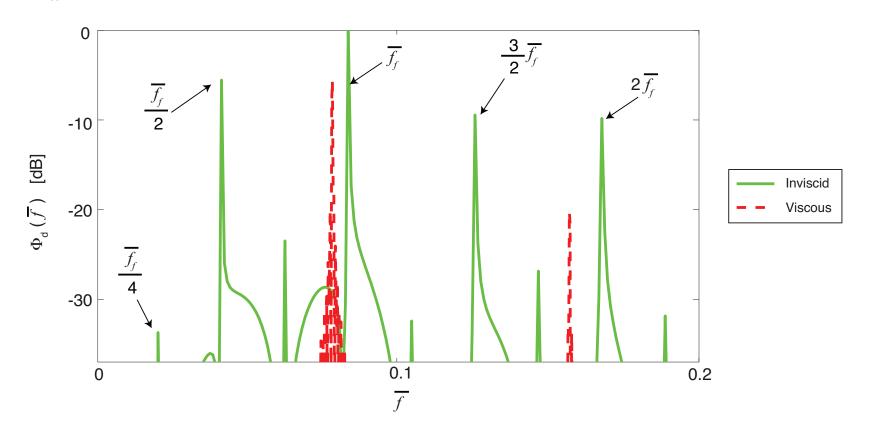
$$P_k = \sum_{n=0}^{N-1} p_n \exp\left(-\frac{2\pi i n k}{N}\right), \quad k = 0, 1, 2, \dots, N/2.$$

# **Higher Order Harmonics Predicted as Activation Energy Increases**



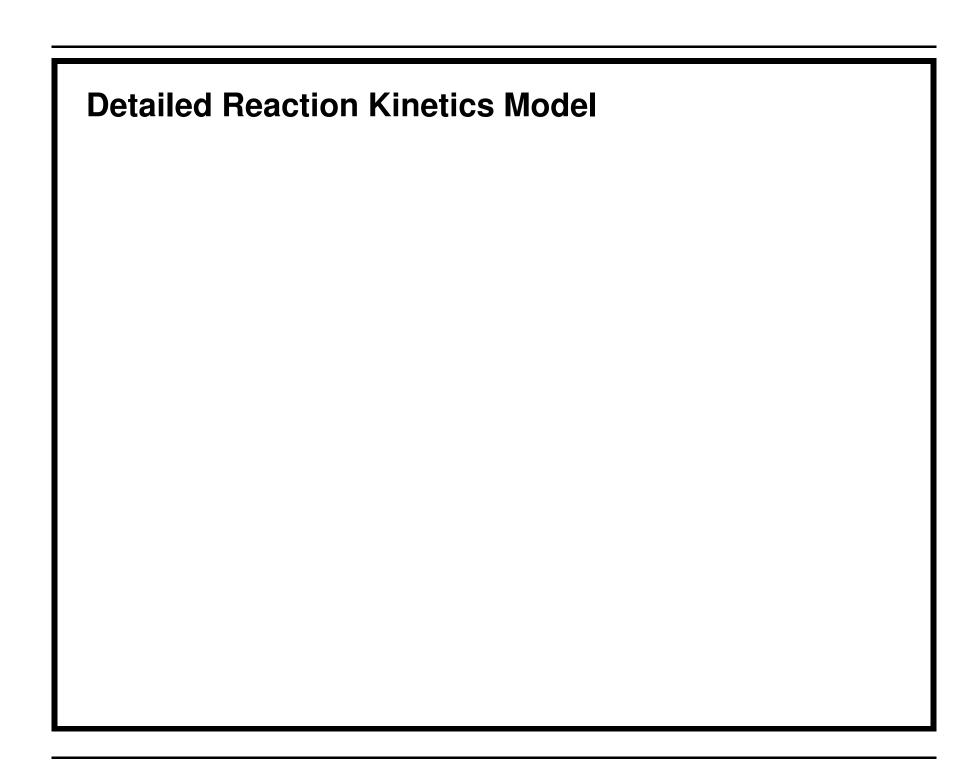
# Diffusion Modulates the Amplitude and Shifts the Frequency

$$E_a = 27.7$$



#### Simple One-Step Model: Conclusions

- Dynamics of one-dimensional detonations are influenced significantly by mass, momentum, energy diffusion in the region of instability.
- In general, the effect of diffusion is stabilizing.
- Bifurcation and transition to chaos show similarities to the logistic map.



# Unsteady, Compressible, Reactive Navier-Stokes Equations

$$\begin{split} &\frac{\partial \rho}{\partial t} + \nabla \cdot (\rho \mathbf{u}) = 0, \\ &\frac{\partial}{\partial t} \left( \rho \mathbf{u} \right) + \nabla \cdot \left( \rho \mathbf{u} \mathbf{u} + p \mathbf{I} - \boldsymbol{\tau} \right) = \mathbf{0}, \\ &\frac{\partial}{\partial t} \left( \rho \left( e + \frac{\mathbf{u} \cdot \mathbf{u}}{2} \right) \right) + \nabla \cdot \left( \rho \mathbf{u} \left( e + \frac{\mathbf{u} \cdot \mathbf{u}}{2} \right) + (p \mathbf{I} - \boldsymbol{\tau}) \cdot \mathbf{u} + \mathbf{q} \right) = 0, \\ &\frac{\partial}{\partial t} \left( \rho Y_i \right) + \nabla \cdot \left( \rho \mathbf{u} Y_i + \mathbf{j}_i \right) = \overline{M_i} \dot{\omega}_i, \\ &p = \mathcal{R} T \sum_{i=1}^N \frac{Y_i}{\overline{M_i}}, \quad e = e \left( T, Y_i \right), \quad \dot{\omega}_i = \dot{\omega}_i \left( T, Y_i \right), \\ &\mathbf{j}_i = \rho \sum_{k=1}^N \frac{\overline{M_i} D_{ik} Y_k}{\overline{M}} \left( \frac{\nabla y_k}{y_k} + \left( 1 - \frac{\overline{M_k}}{\overline{M}} \right) \frac{\nabla p}{p} \right) - \frac{D_i^T \nabla T}{T}, \\ &\boldsymbol{\tau} = \mu \left( \nabla \mathbf{u} + (\nabla \mathbf{u})^T - \frac{2}{3} \left( \nabla \cdot \mathbf{u} \right) \mathbf{I} \right), \\ &\mathbf{q} = -k \nabla T + \sum_{i=1}^N \mathbf{j}_i h_i - \mathcal{R} T \sum_{i=1}^N \frac{D_i^T}{\overline{M_i}} \left( \frac{\nabla \overline{y}_i}{\overline{y}_i} + \left( 1 - \frac{\overline{M_i}}{\overline{M}} \right) \frac{\nabla p}{p} \right). \end{split}$$

#### **Computational Methods**

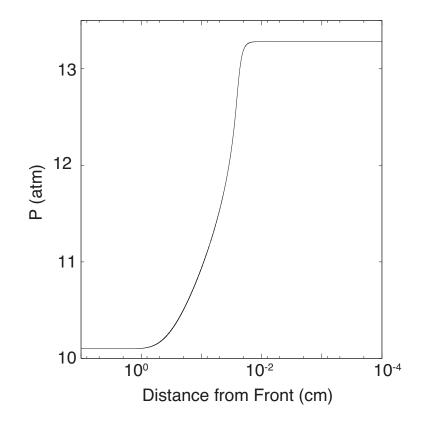
- Inviscid
  - Shock-fitting: Fifth order algorithm adapted from Henrick et al., JCP.
  - Shock-capturing: Second order min-mod algorithm
- Viscous
  - Wavelet method (WAMR), developed by Vasilyev and Paolucci, JCP
  - User-defined threshold parameter  $\epsilon$  controls error: *automatic verification!*

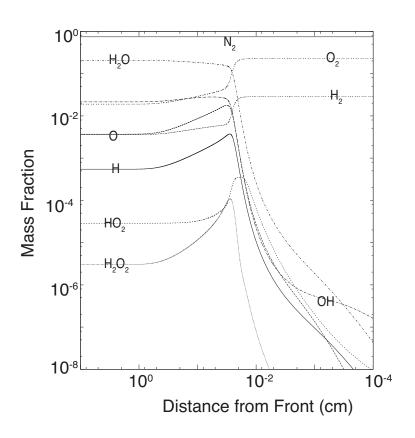
$$u^{J}(\mathbf{x}) = \underbrace{\sum_{\mathbf{k}} u_{0,\mathbf{k}} \Phi_{0,\mathbf{k}}(\mathbf{x}) + \sum_{j=0}^{J-1} \sum_{\{\lambda: |d_{j,\lambda}| \ge \epsilon\}} d_{j,\lambda} \Psi_{j}(\mathbf{x})}_{u_{\epsilon}^{J}} + \underbrace{\sum_{j=0}^{J-1} \sum_{\{\lambda: |d_{j,\lambda}| < \epsilon\}} d_{j,\lambda} \Psi_{j}(\mathbf{x})}_{BJ}$$

All methods used a fifth order explicit Runge-Kutta scheme for time integration

# **Typical Stable Steady Wave Profile**

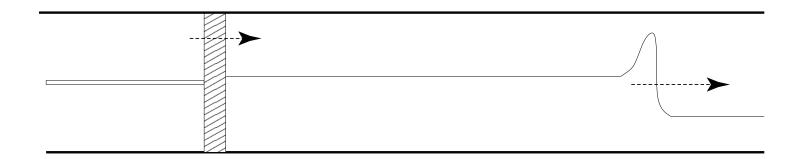
$$f = 1.15$$






#### **Cases Examined**


- $\bullet$  Overdriven detonations with ambient conditions of 0.421 atm and  $293.15~\mathrm{K}$
- Initial stoichiometric mixture of  $2H_2 + O_2 + 3.76N_2$
- $D_{CJ}\sim 1972\,\mathrm{m/s}$
- $\bullet \;$  Overdrive is defined as  $f=D_o^2/D_{CJ}^2$
- $\bullet \;\; \text{Overdrives of} \; 1.018 < f < 1.150 \; \text{were examined}$



# **Typical Stable Steady Wave Profile**

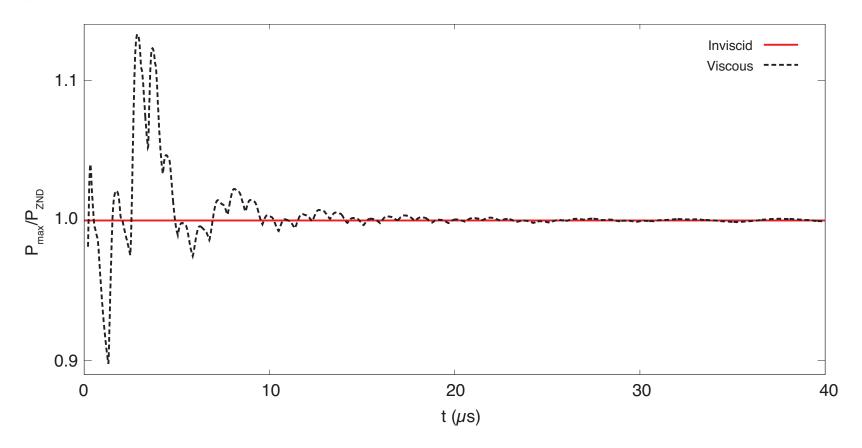
$$f = 1.15$$





#### **Stable Detonation at High Overdrive**

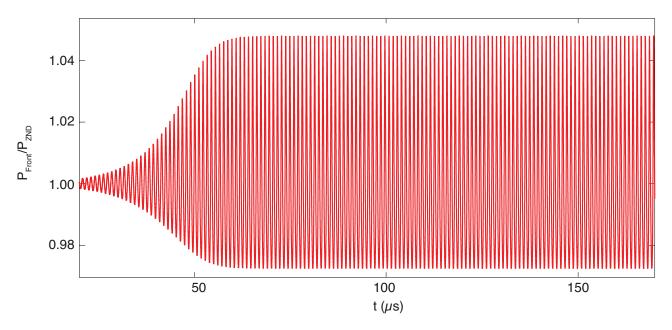
f = 1.15



For high enough overdrives, the detonation relaxes to a steady propagating wave in the inviscid case as well as in the diffusive case.

## Lower Overdrive: High Frequency Instability, No Diffusion


$$f = 1.10$$



A single fundamental frequency oscillation occurs at a frequency of  $0.97\ MHz$ . This frequency agrees with the experimental observations of Lehr (*Astro. Acta*, 1972).

Organ pipe oscillation between shock and end of reaction zone:  $\nu \simeq a/\ell$  = (1000 m/s)/(0.0001 m) $\simeq$  10 MHz.

#### Lehr's High Frequency Instability

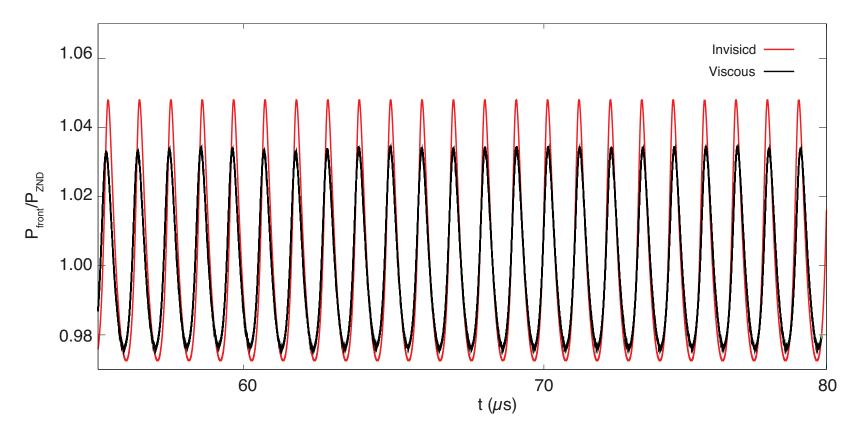


(Astro. Acta, 1972)

- Shock-induced combustion experiment (Astro. Acta, 1972)
- Stoichiometric mixture of  $2H_2+O_2+3.76N_2$  at 0.421 atm
- Observed 1.04 MHz frequency for projectile velocity corresponding to  $f \approx 1.10$
- $\bullet$  For f=1.10, the predicted frequency of 0.97 MHz agrees with observed frequency and the prediction by Yungster and Radhakrishan of 1.06 MHz

#### High Frequency Mode - Viscous vs. Inviscid

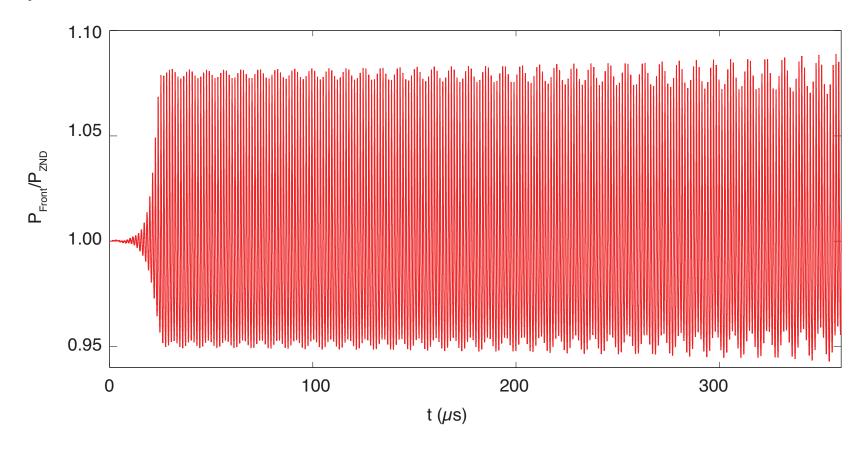
f = 1.10



The addition of viscosity has a stabilizing effect, decreasing the amplitude of the oscillations. The pulsation frequency relaxes to  $0.97\,\mathrm{MHz}$ .

### **Low Frequency Mode Appearance - Inviscid**

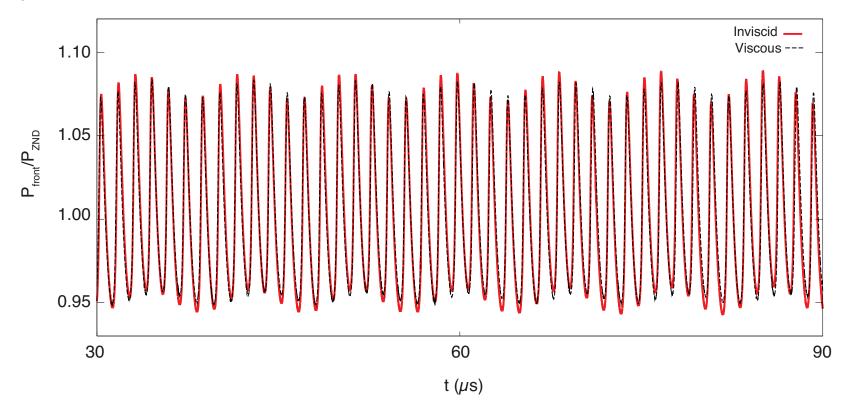
f = 1.035



As the overdrive is lowered, multiple frequencies appear, and the amplitude of the oscillations continues to grow. These multiple frequencies persist at long time.

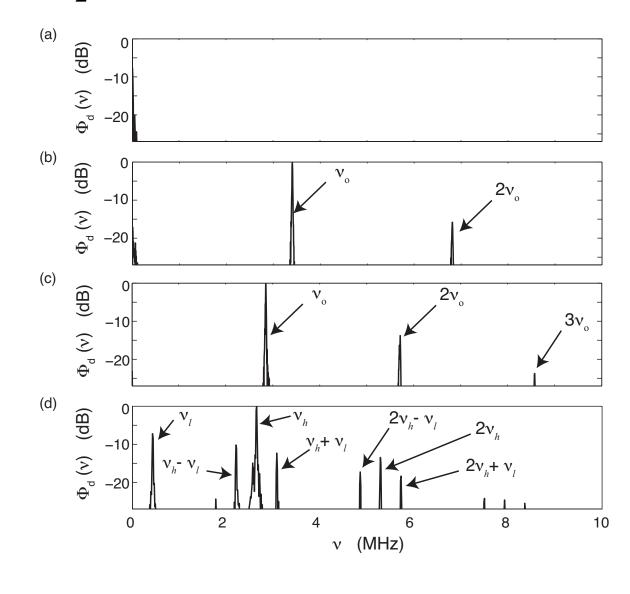
## Low Frequency Mode Appearance - Viscous vs. Inviscid

f = 1.035

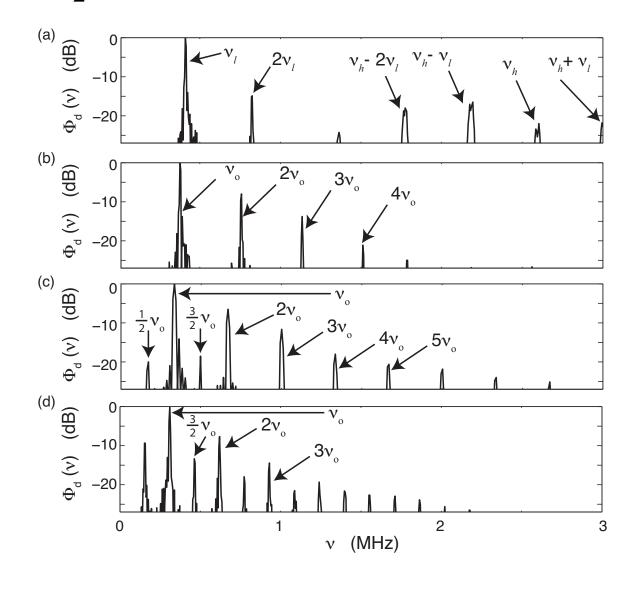


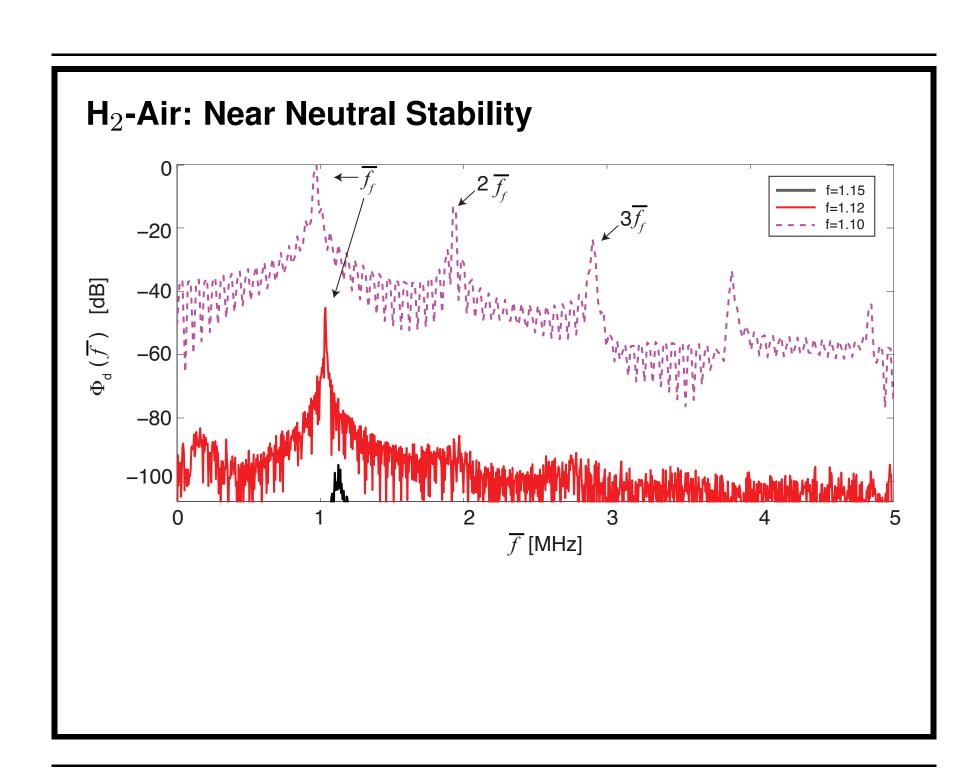
Viscosity still decreases the amplitude of oscillation, though the effect is reduced compared to higher overdrives. Longer times need further investigation.

### **Viscous H<sub>2</sub>-Air Harmonics: Effect of Overdrive**

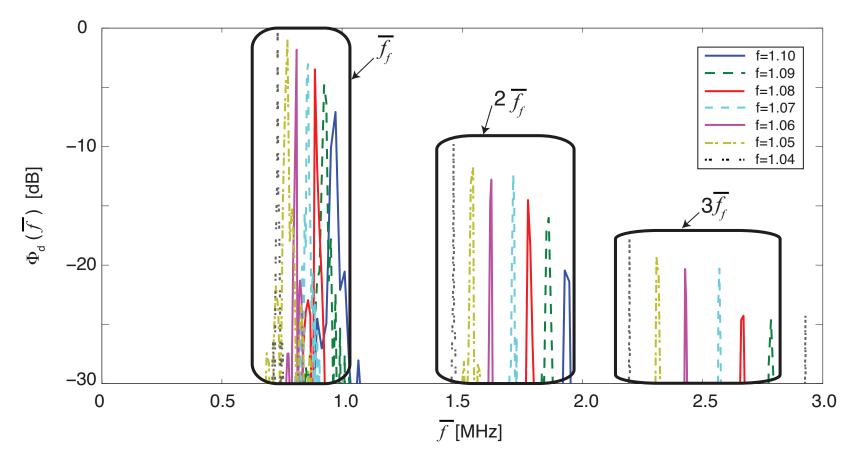


### **Viscous H<sub>2</sub>-Air Harmonics: Effect of Overdrive**



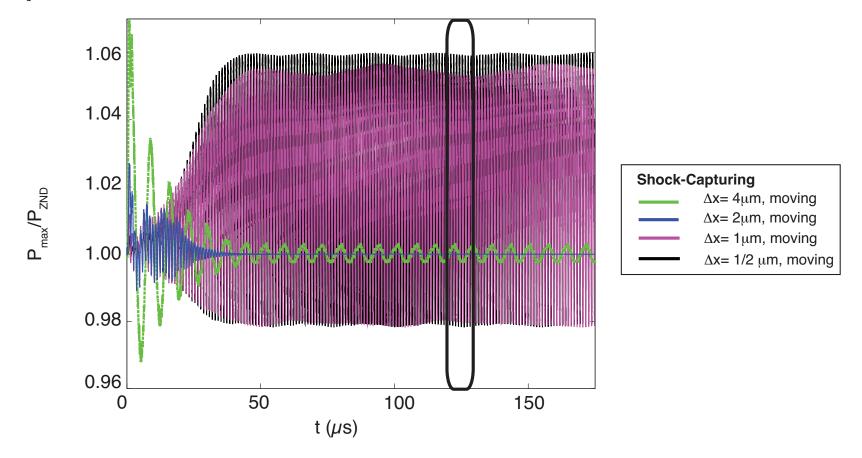


#### **H**<sub>2</sub>-Air: High Frequency Shift



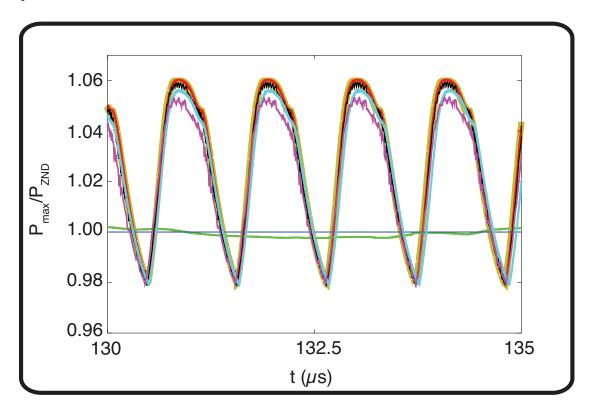
The amplitude of the oscillations continues grow as the overdrive is lowered. There appears to be a near power-law decay in the amount of energy carried by the higher harmonics.

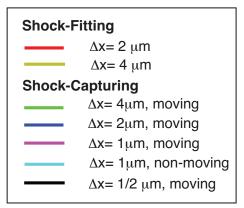
$$f = 1.10$$



Using the same grid size as shock-fitting ( $\Delta x=4~\mu{\rm m}$ ), shock-capturing misses the essential dynamics.

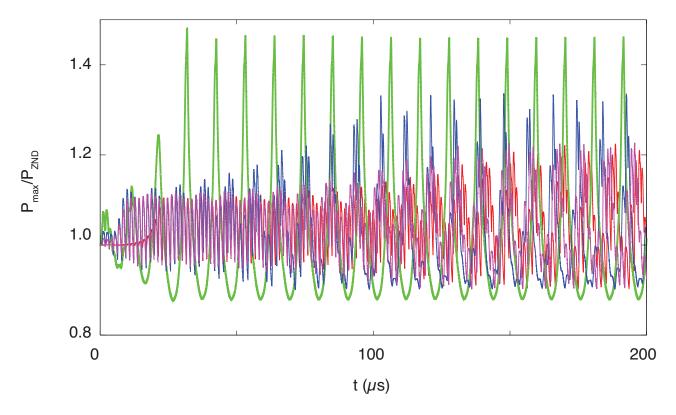
$$f = 1.10$$






Using a four times finer grid with shock-capturing than shock-fitting allows the pulsations to be captured. However, both much higher and lower frequency spurious oscillations are predicted as well.

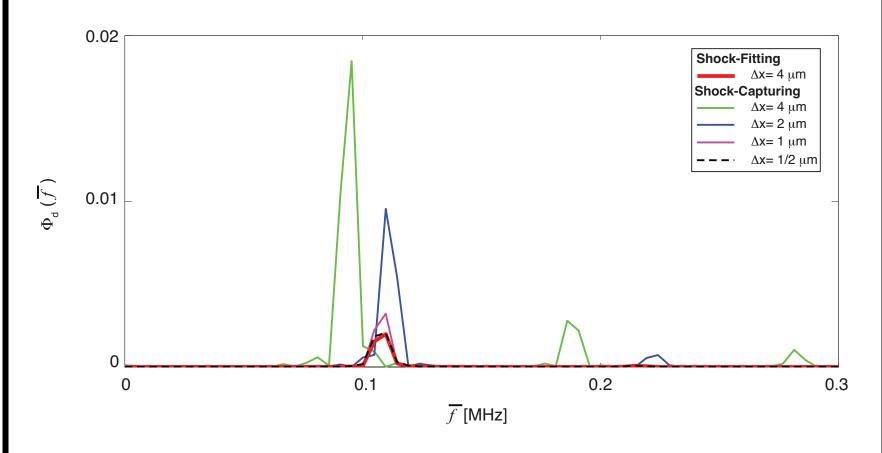
$$f = 1.023$$





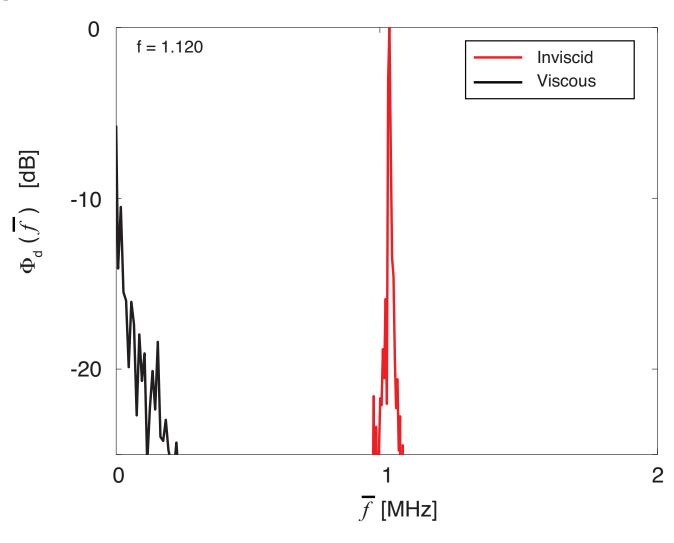
Using the same grid size  $(\Delta x = 4~\mu\text{m})$  as shock-fitting, shock-capturing dramatically over-predicts the pulsation amplitude. In shock-capturing, a resolution of  $\Delta x = 1~\mu\text{m}$  is needed to begin capturing the essential dynamics at long time.

f = 1.023

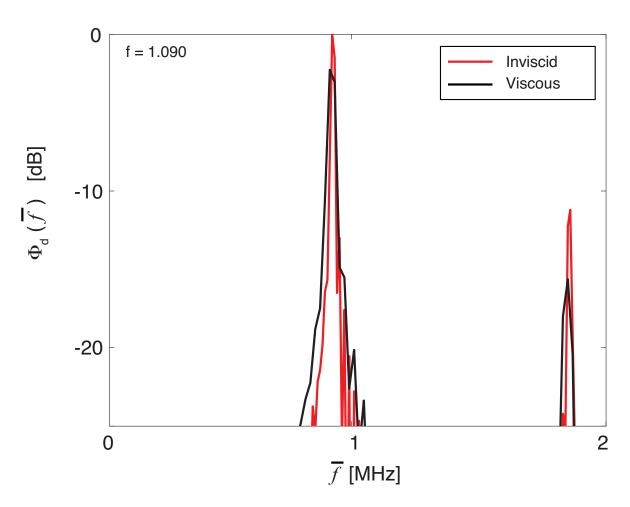


Only when  $\Delta x=1/2~\mu{\rm m}$  is used does the PSD of shock-capturing become nearly indistinguishable with that of shock-fitting.

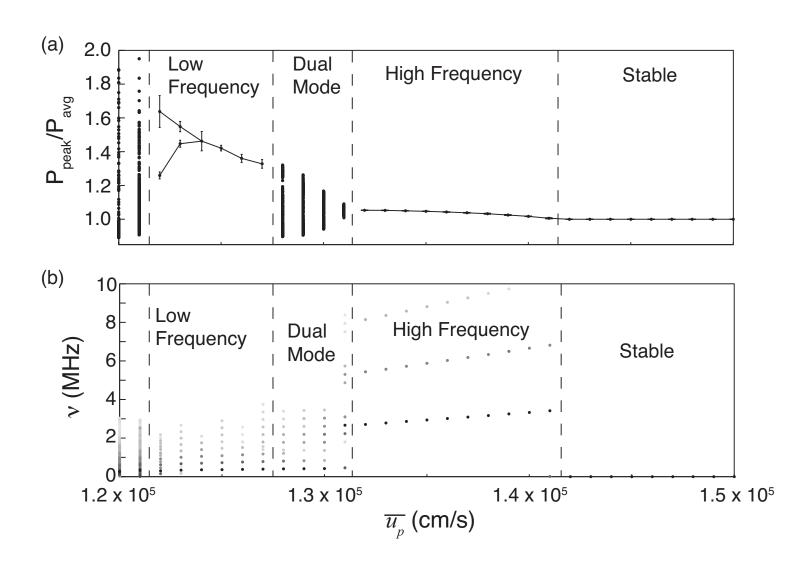
# Near the Neutral Stability Boundary, Diffusion Damps the Small Oscillations.



# Diffusion Reduces the Magnitude of the First and Second Harmonics



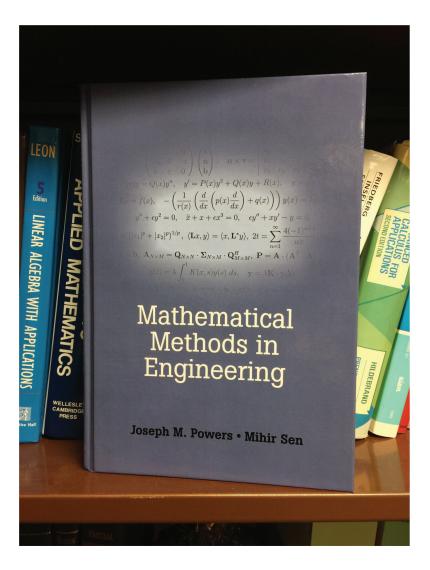
#### Bifurcation Diagram for Hydrogen-Air Detonation



#### **Conclusions**

- Long time behavior of a hydrogen-air detonation becomes more complex as the overdrive is decreased; three phemonona are predicted:
  - a stable detonation,
  - a single dominant high frequency mode oscillatory detonation,
  - a dual mode oscillatory detonation, dominated by the low frequency mode.
- Harmonic analysis has revealed the first harmonic frequency moderately lowers as the overdrive is lowered in the high frequency mode.
- At the second bifurcation there is a drastic shift in the fundamental frequency from  $0.71~\mathrm{MHz}$  to  $0.11~\mathrm{MHz}$ .
- Shock-capturing requires a four times finer grid to predict the essential dynamics of an inviscid detonation than the minimal artificial viscosity shock-fitting scheme.
- Physical diffusion causes a amplitude reduction in all cases examined; further investigation is needed at longer times near the bifurcation limits.

#### **A New Book**



- Powers & Sen, Mathematical Methods in Engineering, Cambridge U. Press, 2015.
- Foundation of AME 60611, taught for over twenty-five years.
- ACMS students welcome in this course.