Random Access Transport Capacity

Jeffrey G. Andrews, Senior Member, IEEE, Steven Weber, Member, IEEE, Marios Kountouris, Member, IEEE, and Martin Haenggi, Senior Member, IEEE

Abstract—We develop a new metric for quantifying end-toend throughput in multihop wireless networks, which we term random access transport capacity, since the interference model presumes uncoordinated transmissions. The metric quantifies the average maximum rate of successful end-to-end transmissions, multiplied by the communication distance, and normalized by the network area. We show that a simple upper bound on this quantity is computable in closed-form in terms of key network parameters when the number of retransmissions is not restricted and the hops are assumed to be equally spaced on a line between the source and destination. We also derive the optimum number of hops and optimal per hop success probability and show that our result follows the well-known square root scaling law while providing exact expressions for the preconstants, which contain most of the design-relevant network parameters. Numerical results demonstrate that the upper bound is accurate for the purpose of determining the optimal hop count and success (or outage) probability.

Index Terms—Transmission capacity, transport capacity, network information theory, stochastic geometry, ad hoc networks.

I. Introduction

DETERMINING the capacity of distributed wireless networks (i.e., ad hoc networks) is one of the most general and challenging open problems in information theory. Straightforward applications of known information theoretic tools and inequalities becomes intractable almost immediately and have hence yielded little in the way of results. This motivates the exploration of approaches to describing ad hoc network throughput that, while falling short of strict information theory upper bound standards, do provide insight into the fundamental trends on achievable throughput.

A. Motivation and Related Work

The main line of present inquiry is to consider the *transport* capacity of an ad hoc network, which quantifies the bits per second that can be reliably communicated over some distance in the network [1]. A significant merit of this approach is that it describes important aspects of the capacity region of all possible rate pairs in the network – notably how the region scales

Manuscript received September 27, 2009; revised February 5, 2010; accepted April 11, 2010. The associate editor coordinating the review of this paper and approving it for publication was W. Liao.

- J. Andrews is with the Dept. of ECE, UT Austin, 1 University Station, C0803, Austin, TX 78712 (e-mail: jandrews@ece.utexas.edu).
 - S. Weber is with Drexel University.
 - M. Kountouris is with the SUPELEC.
 - M. Haenggi is with the University of Notre Dame.

This research has been supported primarily by the DARPA Information Theory for Mobile Ad Hoc Networks (IT-MANET) program. It has appeared in part at the 2009 Allerton Conference.

Digital Object Identifier 10.1109/TWC.2010.06.091432

with the number of nodes n- and has provided high-level insight on how different network scenarios and approaches may affect the scaling law. Notwithstanding special cases that suggest more optimistic scalings [2]–[4], it is generally agreed that the scaling law in ad hoc networks is $\Theta(\sqrt{n})$ and can be achieved with nearest-neighbor routing through the network [5]–[9]. Despite this considerable progress, a common limitation of this line of research is that the main results are typically asymptotic scaling laws that do not easily allow capacity tradeoffs to be made based on the salient network parameters and design choices. Although many efforts have been made to better understand the transport capacity preconstants, e.g. [10]–[12], in general tractability has suffered and/or several essential aspects of ad hoc networks have had to be abstracted out.

An alternative approach pioneered by the current authors and others has focused on computing achievable rate regions and network densities for different architectures and technologies. A key to this approach is to assume that the interferer locations are random, in particular that they are Poisson distributed over the plane. Although this is an idealization, it accurately models the scenario where transmitters are randomly scattered and uncoordinated, which seems to be quite a bit more realistic than other popular alternatives, such as assuming they are placed deterministically on a regular grid. This approach has allowed closed-form derivation of outage probability as well as the maximum allowable transmission density at a specified outage probability and data rate, the latter of which we have termed the transmission capacity [13]–[15]. The analytical tractability of this approach (using tools from stochastic geometry [16], [17]) has to date allowed quantitative design tradeoffs for spread spectrum [13], [18], [19], interference cancellation [20], [21], multiple-antenna architectures [22]–[25], cognitive radio and capacity overlays [26]–[28] and power control [14], [29].

A common shortcoming of the transmission capacity approach is that it considers a typical network snapshot, and hence only simultaneous single hop transmissions. The primary goal of this paper is to address this limitation, and we develop a related metric which we term the *random access transport capacity* because it presumes packets are transported end-to-end over some distance R, but assumes independent locations and transmissions for the interferers. In that sense, one contribution of the paper is to find a middle ground between the transport and transmission capacity approaches into the capacity of multihop wireless networks. As one might expect, the results of this paper follow the $\Theta(\sqrt{n})$ scaling law, but provide exact expressions for the "preconstants", which is where nearly all the impact of any network design resides,

1536-1276/10\$25.00 © 2010 IEEE

TABLE I SUMMARY OF NOTATION AND PARAMETERS

| λ | interference density, intensity of PPP Π |
|----------------------|---|
| α | path loss exponent $(\alpha > 2)$ |
| K_{α} | A constant, $K_{\alpha} = 2\pi^2/(\alpha \sin(2\pi/\alpha))$ |
| β | target (required) SINR per hop |
| R | S - D transmit distance |
| r_m | transmit distance on hop m |
| ρ | transmit power |
| η | noise power |
| SNR | $S - D$ end-to-end SNR, i.e. SNR := $\rho R^{-\alpha}/\eta$ |
| $p_s(M)$ | probability of success over a single hop |
| M | number of hops (number of relay nodes is $M-1$) |
| $T_m(M)$ | transmissions required on hop m until success |
| T(M) | total transmissions reqd. per packet, $T(M) = \sum T_m(M)$ |
| A | allowance on total transmissions per packet, $T(M) \leq A$ |
| $P_{ m out}$ | probability of end-to-end outage, $P_{\text{out}} = \mathbb{P}(T(M) > A)$ |
| C(A) | random access transport capacity |
| $C^{\mathrm{ub}}(A)$ | Upper bound on $C(A)$ |
| | |

since most reasonable protocols and physical layer techniques can achieve $\Theta(\sqrt{n})$.

Complementary to the transport capacity research, some recent work has formulated the multihop capacity problem as a line network without additional network interference [30], [31]. Both of these papers agree that numerous hops are helpful only in the "power-limited" regime, that is where the spectral efficiency is low and overcoming noise is the primary concern. Both also find that in the "bandwidth-limited regime" — when the SNR is high — that additional hops decrease the end-to-end throughput due to the use of extra time-slots. Two notable theoretical results are i) that the end-to-end capacity scales as $O(\log M)$ for M hops [30] and ii) that by using optimal time-sharing on each hop $m=1,\ldots,M$ to achieve the per-hop capacity c_m , the end-to-end capacity with no interference increases from $C_{\rm no\ int}=\min_m(c_m)$ in [30] to

$$C_{\text{no int}} = \left(\sum_{m=1}^{M} \frac{1}{c_m}\right)^{-1} \tag{1}$$

as derived in [31]. Intuitively, (1) tells us that each additional hop lowers the capacity unless the hop capacities c_m increase by a sufficient amount (due to higher SNR). Hence this equation also captures a basic tradeoff between higher per hop capacity (more short hops) and the desire for fewer total dimensions or transmission (fewer, and hence longer, hops). This tradeoff has been considered from many possible perspectives in [32], but in the present paper we are able to quantify it exactly in terms of a transport capacity-like metric, and with interference.

Finally, we note that a recent paper [33] has considered multihop capacity in a Poisson field of interference. The key distinction in this work is that we focus on achievable end-to-end throughput and optimal transmission strategies and hop count rather than the stability of queues. We also consider noise whereas they do not, which is important since we show that it is in the power-limited regime where multihop is beneficial.

B. Contributions and Organization

In this paper we develop a new, quite general model for end-to-end throughput in a multihop wireless network. We term the resulting metric random access transport capacity since the analysis requires all transmissions to be independent, which precludes cooperative transmission scheduling among the nodes, since this would generally couple transmissions and the active transmitter locations would no longer be independent. Note, however, that the model does not preclude cooperative or multipacket reception, although we do not consider such approaches in this paper. The general model includes arbitrary paths of M hops and an end-to-end delay/energy constraint quantified as the total allowable number of transmissions per packet, A. A closed-form upper bound on random access transport capacity is obtained by making the M hops equidistant and by letting $A \to \infty$. This upper bound is tight for moderate values of A.

From the upper bound, the optimal number of hops M^* can be computed as a function of the network parameters – in fact this was a prerequisite to finding the upper bound. For example, we can show that $M^* \propto R\beta^{\frac{1}{\alpha}}\sqrt{\lambda}$, where R is the end-to-end distance, β is the per-hop SINR required for successful communication at the transmitted rate, α is the path loss exponent, and λ is the spatial density of transmitters. Additionally, the optimal per-hop success probability (or equivalently, outage probability) and optimal average number of retransmissions per hop can be directly found. This exposes an optimal tradeoff between highly reliable transmissions achieved with short hops (large M) and hence a low per-hop outage – and unreliable transmissions, which make up for the retransmissions by requiring fewer hops. The upper bound is shown to be accurate for the purposes of predicting the optimal number of hops M^* and the optimal per-hop success (or outage) probability.

An advantage of the novel framework developed in this paper is that the end-to-end throughput (here, the random access transport capacity) uses a small, finite, and computable number of hops, and results are given as a function of the $\mathcal{S}-\mathcal{D}$ separation R. We prove that the random access transport capacity follows the square-root scaling law, while providing easily computable preconstants. We expect that this approach can be extended to better understand and compare many specific candidate technologies and design approaches in multihop wireless networks.

The rest of this paper is organized as follows. First in Section II, we define the overarching network model and metrics used in this paper. We then develop and derive the upper bound in Section III, which is the main result of the paper. Implications and observations based on the upper bound derivation are discussed in Section IV. Numerical results are given in Section V, in which the upper bound is evaluated against a numerical exact solution (for finite *A*) and the above insights from the results are discussed.

II. NETWORK MODEL AND METRICS

We consider a large wireless ad hoc network where a typical source node S drawn from a homogenous 2-D Poisson point process (PPP) of intensity λ wishes to transmit to a destination

node $\mathcal D$ that is a distance R away in a random direction and is not part of the PPP. All transmitters (desired and interfering) have fixed transmit power ρ , which in order to simplify notation is more precisely the average radiated power at a distance of 1 meter from the transmitter 1. The noise power is η and the channel strength is determined by path loss and fading, so the received power at a distance R is $\rho\chi R^{-\alpha}$, where $\alpha>2$ is the path loss exponent and χ results from iid Rayleigh fading, which means $\chi\sim\exp(1)$. The SNR is defined in this paper as $\mathrm{SNR}:=\rho R^{-\alpha}/\eta$ regardless of the number of hops taken, so dividing the route into hops improves the per-hop SNR, as it should.

A. Single Hop, Single Transmission

The simplest case is to consider a single transmission over the entire S - D distance R. In this case, the received SINR, where the reference receiver is defined to be at the origin, is

SINR =
$$\frac{\rho \chi_0 R^{-\alpha}}{\sum_{i \in \Pi} \rho \chi_i |X_i|^{-\alpha} + \eta}.$$
 (2)

The interfering node locations in (2) are drawn from a stationary Poisson point process (PPP) on the plane of intensity λ , denoted $\Pi = \{X_i\}$, where each $X_i \in \mathbb{R}^2$ is the location of an interfering transmitter. In the single-hop model, all interferers are sources, themselves. This is a realistic model assuming the transmitting nodes in the network are randomly and independently located and do not cooperate.

Under this model, the probability of success for sending a packet from source to destination can be found to be

$$p_s(M=1) = \mathbb{P}(SINR > \beta) = \exp\left\{-\frac{\beta\eta}{\rho R^{-\alpha}} - \lambda\beta^{\frac{2}{\alpha}}K_{\alpha}R^2\right\},$$
(3)

where $K_{\alpha} = 2\pi^2/(\alpha \sin(2\pi/\alpha))$. Obtaining this expression is crucial to the results in this paper but nontrivial: for the derivation the reader is referred to [35]. Note that a similar exact result exists for Nakagami fading [22] as well as a tight bound on success probability with path loss only (no fading) [13], but we will use the expression for Rayleigh fading in (3) throughout this paper.

This single hop model has been fairly well-studied in recent years. For such a model, we define the *random access transport capacity*, in this case for single hop, to be

$$C^{\rm sh} = p_s \lambda \log(1+\beta)R. \tag{4}$$

In words, C^{sh} gives the density of successful transmissions at rate $\log(1+\beta)$ that can span a $\mathcal{S}-\mathcal{D}$ distance of R: therefore C has units of bps/Hz/m. As R increases, $p_s \to 0$ exponentially fast per (3). If p_s is fixed to be $1-\epsilon$ for some maximum outage probability ϵ , the R term is dropped in (4), and (3) is inverted to find λ , then (4) gives the so-called transmission capacity. The goal in this paper is to move beyond the single-hop, single-transmission model to a network that allows multiple hops and multiple transmissions per hop, while retaining some of the tractability of the transmission capacity model.

¹The authors have proven in [14] and [29] that pairwise power control does not have a significant effect on outage probability or transmission capacity. Path loss models that avoid the singularity for $R \to 0$ are discussed in [34].

B. Multiple Hops, Multiple Transmissions per Hop

Now, allow the $\mathcal{S}-\mathcal{D}$ distance R to be subdivided into M hops having not necessarily equal distances r_m , where $R=\sum_{m=1}^M r_m$. On each hop, retransmissions are allowed and acknowledgments are used. Therefore, the number of transmissions on each hop m is denoted by the geometric random variables $(T_1(M),\ldots,T_M(M))$, where each $T_m(M)\in\{1,2,\ldots\}$, and the total number of transmissions required to move a packet from \mathcal{S} to \mathcal{D} is

$$T(M) = \sum_{m=1}^{M} T_m(M).$$
 (5)

The notion of outage comes in naturally by constraining the total number of transmissions per packet, which is functionally a constraint on the total amount of delay and energy per packet, for example due to a timeout. If the allowance on the total number of transmissions per packet is A then T(M) < Ais required for successful transmission, so an outage event occurs when T(M) > A. Therefore, the total number of actual transmissions per packet is $\min(T(M), A)$, or more compactly, $T(M) \wedge A$. We assume that each S - D pair only transmits a single packet at a time along the entire multihop path: in other words there is no intra-route spatial reuse². The interference density is still λ as in the single-hop case, but each packet is sent $T(M) \wedge A$ times, causing the effective rate per S - D pair to be $\log(1+\beta)/(T(M) \wedge A)$ to account for the retransmissions. In other words, if the transmitted bit rate at Sis $\log(1+\beta)$, because S has to wait $T(M) \wedge A$ packets before transmitting again, the effective S - D data rate is lowered by this factor. This also presumes that S is instantaneously notified when the packet is received successfully at \mathcal{D} so it can send the next packet.

Definition 1: Random access transport capacity. The random access transport capacity C for a multihop wireless network is the maximum average source to destination rate that can be sustained reliably over a distance R with at most A transmission attempts per packet, normalized by the area of the network. Formally, it can be characterized by maximizing over the number of hops as:

$$C(A) = \max_{M \in \{1, \dots, A\}} \mathbb{P}(T(M) \le A) \cdot \lambda \cdot \frac{\log(1+\beta)}{\mathbb{E}[T(M) \land A]} R$$
$$= \lambda \log(1+\beta) R \max_{M \in \{1, \dots, A\}} \frac{\mathbb{P}(T(M) \le A)}{\mathbb{E}[T(M) \land A]}. \quad (6)$$

This quantity therefore determines the end-to-end rate that can be supported when the source nodes have density λ . The challenge is in computing the probability of success $\mathbb{P}(T(M) \leq A)$ and in computing the expectation of a minimum, *i.e.*, $\mathbb{E}[T(M) \wedge A]$. In the general model thus espoused,

 2 This is an important simplification, as it avoids dependent simultaneous transmissions along a path, as well as difficulties in accounting for non-Poisson interference. From a network-wide perspective the lack of spatial reuse for a given path does not affect the transport capacity because other $\mathcal{S}-\mathcal{D}$ pairs can utilize the space instead. Strictly speaking, the relays must be deterministically placed on the line between \mathcal{S} and \mathcal{D} rather than drawn from Π in order to maintain a PPP for the interference. Since exactly one node transmits per route at a time, the interferers in each time slot form a PPP in this case. We also note that the spatio-temporal correlations in a Poisson field of interference have recently been studied in [36]: here, the effect would be to increase the independence as M increases.

T is the sum of M independent but not identical random variables $(T_1(M),\ldots,T_M(M))$, where $T_m(M)\sim \mathrm{Geo}(p_s(M))$, for $p_s(M)$ to be defined in (8). For each transmission per hop to have independent success probability requires sufficient diversity in the interference and signal strength per transmission attempt, which could possibly be achieved through diversity techniques such as frequency hopping. Even with these simplifications, the general model does not appear to be tractable. In the next section, we develop an upper bound on the random access transport capacity that is computable in closed-form.

III. UPPER BOUND: GUARANTEED END-TO-END DELIVERY, NO DELAY-ENERGY CONSTRAINT

A. Establishing an upper bound

To develop an upper bound on the random access transport capacity, we make two important simplifications. First, we assume the hop lengths are all equidistant, that is $r_m = R/M$, for $m = 1, \ldots, M$. This is best-case because p_s in (3) is $o(e^{-r_m^2})$, so the increase in p_s on short hops is outweighed by the decrease in p_s on longer hops. In other words, any perturbation from equal-length hops increases the end-to-end outage probability, all else being equal.

This assumption allows much improved tractability because now the probability of success is the same for all hops, so the number of transmissions $T_m(M)$ required on a given hop for success becomes iid geometric with parameter $p_s(M)$ to be defined in (8). The second important simplification is that we relax the delay-energy constraint. Formally, we let $A \to \infty$ in $\mathbb{P}(T(M) \le A)/\mathbb{E}[T(M) \land A]$. This simplifies both the numerator and denominator: the probability of end-to-end success $\mathbb{P}(T(M) \le A)$ tends to 1, and $\mathbb{E}[T(M) \land A]$ simplifies to $\mathbb{E}[T(M)]$. These considerations yield the following Lemma and Corollary.

Lemma 1: For all $A \in \mathbb{Z}_+$ and all $M \in \{1, ..., A\}$:

$$\frac{\mathbb{P}(T(M) \le A)}{\mathbb{E}[T(M) \land A]} \le \frac{1}{\mathbb{E}[T(M)]}.$$
 (7)

Proof: See Appendix.

Although the numerator $\mathbb{P}(T(M) \leq A) \to 1$ and the denominator $\mathbb{E}[T(M) \land A] \to \mathbb{E}[T(M)]$ both increase, the numerator does so slightly more quickly, resulting in an upper bound. Under the upper bound assumption of equally spaced hops $(r_m = R/M)$, the per-hop probability of success becomes:

$$p_s(M) := \exp\left\{-\frac{\beta}{\text{SNR}}M^{-\alpha} - \lambda R^2 \beta^{\frac{2}{\alpha}} K_{\alpha} M^{-2}\right\}, \quad (8)$$

and the probability mass function of the number of transmission attempts $T_m(M)$ on each hop m is geometric with probability of success $p_s(M)$:

$$P(T_m(M) = t) = (1 - p_s(M))^{t-1} p_s(M).$$
 (9)

The average number of attempts per hop is therefore $\mathbb{E}[T_m(M)] = 1/p_s(M)$. Because the M hops are iid it follows that the expected number of total transmissions required to move a packet from source to destination is $\mathbb{E}[T(M)] = M\mathbb{E}[T_m(M)] = M/p_s(M)$. Combining these observations yields the following upper bound on the capacity.

Corollary 1: An upper bound on the capacity (6) is

$$C^{\text{ub}}(A) = \lambda \log(1+\beta)R \quad \max_{M \in \{1, ..., A\}} \frac{p_s(M)}{M}.$$
 (10)

Note that although we relax the A constraint in Lemma 1 *inside* the optimization in (6) to establish the upper bound, we retain a finite A in the range of $M \in \{1, \ldots, A\}$.

B. Optimal number of hops

The next step is to determine asymptotic optimal number of hops M^* that maximizes $C^{\mathrm{ub}}(A)$ as $A\to\infty$. This is given by the following theorem and corollaries, which give a positive real value for M^* although the actual quantity would necessarily be an integer. We leave it as a continuous quantity in this paper for tractability and generality. Once M^* is computed, the optimal average number of transmissions required per hop can be readily determined as $\mathbb{E}[T_m(M^*)] = p_s^{-1}(M^*)$.

Theorem 1: Optimal number of hops, M^* . The number of hops M^* that optimizes the asymptotic transport capacity density upper bound $\lim_{A\to\infty} C^{\mathrm{ub}}(A)$, i.e.,

$$M^* := \arg \max_{M=1,2,\dots} \frac{p_s(M)}{M}$$
 (11)

is the solution to the equation

$$M^{\alpha} - 2\lambda \beta^{2/\alpha} K_{\alpha} R^2 M^{\alpha - 2} - \frac{\beta \eta R^{\alpha}}{\rho} \alpha = 0.$$
 (12)

This results in closed-form expressions³ for M only when $\alpha \in \{3, 4, 6, 8\}$, in which case M^* is the largest positive root of (12).

Proof: The objective is

$$\frac{p_s(M)}{M} = \frac{1}{M} \exp(-k_1 M^{-\alpha} - k_2 M^{-2})$$
 (13)

where $k_1 = \frac{\beta\eta}{\rho R^{-\alpha}} = \frac{\beta}{\text{SNR}}$ and $k_2 = \lambda\beta^{2/\alpha}K_{\alpha}R^2$. Taking the derivative and setting equal to zero eventually gives

$$\exp(k_1 M^{-\alpha} + k_2 M^{-2}) \left(1 - k_1 \alpha M^{-\alpha} - 2k_2 M^{-2}\right) = 0$$
(14)

which gives that

$$1 - k_1 \alpha M^{-\alpha} - 2k_2 M^{-2} = 0 \tag{15}$$

or in polynomial form

$$M^{\alpha} - 2k_2M^{\alpha - 2} - k_1\alpha = 0. \tag{16}$$

By the Abel-Ruffini theorem, a formula solution to a polynomial equation only exists for when the degree of the polynomial is 4 or less. The path loss exponent α is of physical interest⁴ only when $1.5 \lesssim \alpha \lesssim 6$. In this range, M can be found in closed-form only for $\alpha \in \{2,3,4,6\}$, although it can also be found in principle for $\alpha \in \{1,8\}$. The solutions for $\alpha = 6$ and $\alpha = 8$ would follow similarly to the $\alpha = 3$ and $\alpha = 4$ solutions.

³By closed-form, we mean direct computation is possible using only basic arithmetic operations, simple trigonometric functions, and radicals.

⁴That is, there exist empirical studies that have found α to be in this range

Because the main physical range of interest for path loss exponents in wireless networks is $2<\alpha<5$, we only provide corollaries for the solution when $\alpha=3$ and $\alpha=4$. A solution in terms of K_{α} can be found for $\alpha=2$, but for $\alpha\to 2, K_{\alpha}\to\infty$ so this result does not exist. When $\alpha\le 2$ the interference at any point in the network is infinite almost surely because power does not decay fast enough with distance, where as when $\alpha>2$ the sum interference is finite almost surely. Intuitively, if the number of interferers in a 2-D plane grows as d^2 , then the received power of each must fall faster than d^2 to have finite interference, i.e. $\alpha>2$. Therefore, the optimal number of hops for $\alpha=2$ is technically infinite. In the sequel we write $M^*=M^*(\alpha)$ to emphasize the sensitivity of the optimal number of hops on the path loss exponent.

Corollary 2: Solving (12) with $\alpha=3$ yields two possible solutions, depending on the polarity of the equation's discriminant $D=\frac{9k_1^2}{4}-\frac{8k_2^3}{27}$. If $D\geq 0$,

$$M^*(3) = \beta^{\frac{1}{3}} R \left[\sqrt[3]{\frac{3\eta}{2\rho} + f} + \sqrt[3]{\frac{3\eta}{2\rho} - f} \right], \tag{17}$$

where

$$f = \sqrt{\left(\frac{3\eta}{2\rho}\right)^2 - \frac{8K_3^3}{27}\lambda^3},\tag{18}$$

and $K_3 = \frac{4\sqrt{3}}{9}\pi^2 \approx 7.6$. When D < 0

$$M^*(3) = 2\sqrt{\frac{2\lambda K_3}{3}}\beta^{\frac{1}{3}}R\cos\left(\frac{1}{3}\arccos\left[\frac{3\sqrt{3}\eta}{4\sqrt{2}\rho(\lambda K_3)^{\frac{3}{2}}}\right]\right)$$

Although the expressions (17) and (19) at first appear to be quite different, in fact they have a quite similar dependence in terms of the main parameters of interest. Finally, we have the following corollary for $\alpha=4$.

Corollary 3: Solving (12) with $\alpha=4$ yields a single maximum positive, real solution for M^* which is

$$M^*(4) = \beta^{\frac{1}{4}} R \sqrt{\lambda^{\frac{\pi^2}{2}} + \sqrt{\lambda^2 \frac{\pi^4}{4} + \frac{4\eta}{\rho}}}$$
 (20)

since $K_4 = \pi^2/2$.

Proof: See Appendix.

C. The upper bound, C^{ub}

The hop-optimized random access transport capacity can now be given in closed-form for any choice of system parameters since

$$C^{\text{ub}} = \frac{\lambda \log(1+\beta)R}{\mathbb{E}[T_m(M^*)] \cdot M^*} = \lambda \log(1+\beta)R \frac{p_s(M^*)}{M^*}, \quad (21)$$

and we now have found exact expressions for $p_s(M^*)$ and M^* . Although a few assumptions are made to get to closed

form – fixed equidistant relays, randomly located interferers, independent retransmissions, all transmissions at the same rate – this allows a simple closed-form end-to-end expression for multihop network throughput with both noise and interference.

For example, consider $\alpha=4$. One can simply plug in $M^*(4)$ from (20) into (8) to get $p_s(4)$, and then a fairly simple closed-form expression $C^{\rm ub}$ follows immediately from plugging that result and $M^*(4)$ into (21). At high SNR $M^*\to\beta^{\frac14}R\pi\sqrt\lambda$, which yields an even more compact expression:

$$\lim_{\text{SNR}\to\infty} C^{\text{ub}*}\Big|_{\alpha=4} = \frac{\sqrt{\lambda}\log(1+\beta)}{\pi\beta^{\frac{1}{4}}} \exp\left(-\frac{1}{2}\right). \quad (22)$$

A similar procedure can be performed for $\alpha=3$ although the results are not quite as compact.

IV. UPPER BOUND IMPLICATIONS

A. Initial Insights from Theorem 1

It can be immediately observed that all the derived solutions for M^* are precisely proportional to $R\beta^{\frac{1}{\alpha}}$. This makes sense: the optimal number of hops should scale linearly with the source-destination distance since this keeps the per-hop distance and hence the per-hop SNR and SINR constant for a certain ρ, η, λ . Similarly, since the received SINR is proportional to the received (desired) power P_r over a distance d, we can see that

$$P_r = \rho d^{-\alpha} = \rho \left(\frac{M}{R}\right)^{\alpha}.$$
 (23)

Since P_r must scale linearly with β with the interference (λ) held constant,

$$\rho \left(\frac{M}{R}\right)^{\alpha} = \text{constant} \cdot \beta \Rightarrow M \propto \beta^{\frac{1}{\alpha}}.$$
 (24)

Less obviously, there is a trend in the expressions that $M \propto \sqrt{\lambda}$, which also makes intuitive sense. As the density increases, the interferers' relative distance (statistically) decreases as $\sqrt{\lambda}$, requiring a shorter communication distance by the same amount in order to maintain the same SINR. Hence, $R/M \propto \lambda^{-2}$ or $M \propto \sqrt{\lambda}$. This trend is more difficult to see in the $\alpha=3$ case for D<0 (19) but since

$$\cos\left(\frac{1}{3}\arccos x\right) \approx \frac{\sqrt{3}}{2} + \left(1 - \frac{\sqrt{3}}{2}\right)x,$$
 (25)

one of the two terms has $\sqrt{\lambda}$, the other having a λ^{-1} term. As λ increases, the λ^{-1} would decrease leaving $M \propto \sqrt{\lambda}$.

In summary, from Theorem 1 and its corollaries, one can immediately determine the optimum number of hops for any plausible integer path loss exponent in terms of the salient network parameters. Non-integer values could be accurately estimated by standard interpolation techniques.

B. Optimal success probability

Armed with the optimal number of hops M^* , it is straightforward to determine the optimum success probability per hop, $p_s(M^*)$. Interestingly, it can be expressed in two ways, where the first expression depends on the λ but not SNR (neither noise nor interference power affect this expression), and for the second expression, vice versa.

Lemma 2: The optimal success probability per hop $p_s(M^*)$ as a function of M^* is

$$p_s(M^*) = \exp\left\{ \left(\frac{2}{\alpha} - 1 \right) \frac{\lambda \beta^{\frac{2}{\alpha}} K_{\alpha} R^2}{(M^*)^2} - \frac{1}{\alpha} \right\}$$
(26)
$$= \exp\left\{ \left(\frac{\alpha}{2} - 1 \right) \frac{\beta}{\text{SNR}(M^*)^{\alpha}} - \frac{1}{2} \right\}$$
(27)

Proof: Since the optimal number of hops M^* should satisfy (16), we can write the following two expressions

$$k_1 M^{-\alpha} = \frac{1 - 2k_2 M^{-2}}{\alpha}, \tag{28}$$

$$k_2 M^{-2} = \frac{1 - k_1 M^{-\alpha}}{2} \tag{29}$$

Plugging (28) into (8) gives (26), while plugging (29) into (8) gives (27).

The two expressions for $p_s(M^*)$ can be seen as the p_s which optimally balances between interference (26) and noise (27). Note additionally that the optimal number of average retransmissions per hop is given by $T_m(M^*) = 1/p_s(M^*)$, which is the same for each hop.

C. Relation to general transport capacity: shared scaling law

The primary merit of the approach introduced in this paper is the ability to compute end-to-end throughput results in closed-form, even for non-asymptotically large networks. In this section, we verify that our C^{ub} results also obey the wellknown $\Theta(\sqrt{n})$ scaling law for transport capacity [1], [8], or in the lexicon of this paper, $\Theta(\sqrt{\lambda})$. This fact is formalized in the following theorem.

Theorem 2: The random access transport capacity upper bound is $\Theta(\sqrt{\lambda})$ and can be stated formally as

$$\lim_{\lambda \to \infty} \frac{C^{\text{ub}}}{\sqrt{\lambda}} = \frac{e^{-\frac{1}{2}}\log(1+\beta)}{\sqrt{2K_{\alpha}}\beta^{\frac{1}{\alpha}}}.$$
 (30)

Proof: First, it can be shown that $M^* = c_0 \sqrt{\lambda}$ for some constant c_0 . Rearranging (16) gives

$$1 - 2\lambda \beta^{\frac{2}{\alpha}} K_{\alpha} R^2 M^{-2} = \frac{\beta \alpha}{\text{SNR} M^{\alpha}}.$$
 (31)

For this equation to hold as $\lambda \to \infty$, clearly $M \to \infty$, which means that the quantity on the left of (31) must approach 0. Therefore, $M = \sqrt{\lambda} \cdot \sqrt{2K_{\alpha}} \beta^{\frac{1}{\alpha}} R$, i.e., $c_0 = \sqrt{2K_{\alpha}} \beta^{\frac{1}{\alpha}} R$.

Second, from (27) it can be observed that $p_s \to \exp(-\frac{1}{2})$ as $\lambda \to \infty$, whereas (26) can be used to verify the value for c_0 . Using (21) and the scaling results just derived gives

$$\lim_{\lambda \to \infty} C^{\text{ub}} = \lim_{\lambda \to \infty} \frac{\lambda p_s(M^*) \log(1+\beta) R}{M^*}$$
 (32)

$$= \frac{\lambda \exp(-\frac{1}{2}) \log(1+\beta)R}{\sqrt{\lambda}c_0}$$
 (33)

$$= \frac{\lambda \exp(-\frac{1}{2}) \log(1+\beta)R}{\sqrt{\lambda}c_0}$$

$$= \frac{\sqrt{\lambda}e^{-\frac{1}{2}} \log(1+\beta)}{\sqrt{2K_{\alpha}}\beta^{\frac{1}{\alpha}}}$$
(33)

This theorem suggests that the random access transport capacity even subject to the assumptions we have adopted in this paper is order optimal: it follows the square-root scaling law for source-destination transmissions in large wireless networks. That is, unscheduled, channel-blind transmissions can achieve – given well-positioned relays – a transport capacity that scales the same as optimally scheduled nearest neighbor routing. This complements a similar conclusion for slotted ALOHA in regular networks [12].

V. NUMERICAL RESULTS AND INSIGHTS

We set R=1, $\beta=3$, and as a default $\alpha=3$, while the other parameters are varied. Note that the units of R and λ are arbitrary, but in a circle with S and D on opposite sides separated by a distance R, there would be on average $\lambda \pi (R/2)^2$ interferers. Because only together do the values of λ and R provide a description of the interference environment, $\lambda \gg 1$ may be reasonable to model a dense network or a long S - D path when R = 1.

Fig. 1 demonstrates that the random access transport capacity upper bound is tight for a small and large number of allowed attempts A, but fairly loose in between. This is perhaps to be expected since the techniques used to get the bound presume $A \to \infty$. Figs 2 and 3 show the upper bound from (10) vs. the actual random access transport capacity, computed numerically from (6), for A = 6 and A = 12, respectively, vs. the number of hops used, M. As would be expected by Fig. 1, the former is loose while the latter is fairly tight. What is interesting is that in both cases the maximizing M is very similar. In other words, even when the capacity upper bound is loose, the value of M^* that it predicts appears to be quite accurate. This is confirmed in Fig. 4: the M^* from the upper bound and the actual M^* are always within one hop of each other and asymptotically the same. Interestingly, the actual M^* is not necessarily monotonic in A, as Fig. 4 demonstrates.

Now focusing on the upper bound, first consider the result of Theorem 1, which gave the optimum number of hops M^* . In Fig. 5 we observe two trends. First, low end-to-end SNRs require more hops, and second, smaller path loss exponents also require more hops (unless $\lambda \to 0$ and SNR $> \beta$). The first trend is fairly easy to understand, since more hops must be taken in order to bring up the per hop SNR and allow the target SINR to be met. The second trend appears at first to be counter-intuitive because larger path loss exponents cause faster attenuation of the desired signal, which would seem to imply that more hops would be needed to maintain

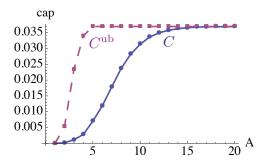


Fig. 1. The actual random access transport capacity C(A) from (6) and its upper bound $C^{\mathrm{ub}}(A)$ from (10) versus the allowed number of transmission attempts A.

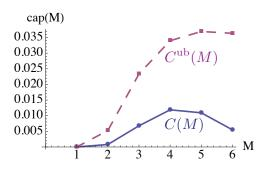


Fig. 2. The "capacity" and its upper bound versus the number of hops M for each $M=1,\ldots,A$ when A=6. Note the maximizing M^* for both curves are close to one another.

the signal strength. Strangely enough, at high interference density (and SNR) this is explained by the fact that higher path loss exponents provide better isolation from the aggregate interference, and so longer hops can be taken at the same target SINR despite the increased attenuation of the desired signal. At low interference density the mathematics can be grasped by letting $\lambda \to 0$ in (17) and (20) to give $M^*(\alpha) = \sqrt[\alpha]{\alpha\beta\eta/\rho}$ for both $\alpha=3$ and $\alpha=4$. In summary, the fact that more hops are required for smaller α is due to interference limitations being more important than SNR limitations in an ad hoc network.

In Fig. 6 we plot the random access transport capacity upper bound where we do not optimize for M, but rather see how it varies with the number of hops. The optimum throughput occurs at the integer value of M closest to M^* , as expected. The random access transport capacity is considerably higher overall with larger λ (i.e., source density) and SNR, as would be expected, and achieving that higher end-to-end throughput requires significantly more hops in order to maintain a high enough SINR on each hop. On the contrary, if a small number of hops was used in this case, despite the high SNR, the end-to-end throughput would be much lower than in the lightly loaded (small λ) case. Optimizing the number of hops – or at least getting close to M^* – is very important.

Turning our attention to Theorem 2, we observe in Fig. 7 that the scaling law of $\Theta(\sqrt{\lambda})$ holds for large λ . The scaling law kicks in faster at high SNR and the throughput increases with α but α does not affect the convergence speed. The scaling law kicks in faster at high SNR because at low SNR a higher contention density is required before the network becomes interference limited, which is the cause of the square root law. Put optimistically, this means at low SNR (or low

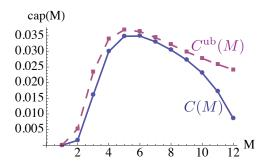


Fig. 3. The random access transport capacity and its upper bound versus the number of hops M for each $M=1,\ldots,A$ when A=12. Note the maximizing $M^*=5$ for both curves in this case.

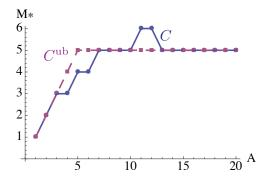


Fig. 4. The optimal number of hops $M^*(A)$ that maximizes capacity C(A) and the upper bound $C^{\mathrm{ub}}(A)$ versus the allowed number of transmission attempts A.

interference density) that the throughput actually increases quite a bit more quickly with λ than the scaling law would suggest. Until the network is saturated with interference, more users can be added without having their throughput decrease.

VI. CONCLUSION

This paper introduced a metric called the random access transport capacity, which is similar in spirit to the wellknown transport capacity metric but made more tractable (and admittedly, less general) with three admittedly strong assumptions: (i) uncoordinated transmissions, allowing a Poisson interference model, (ii) equally spaced relays on a line between the source and destination, which allows identical statistics for each hop, and (iii) an iid interference and signal sample for each retransmission, which allows a geometric distribution to model the number of transmissions required per hop. The primary benefit of these assumptions is that they allow a closed-form and reasonably tight upper bound to be derived for the end-to-end throughput in terms of the key network parameters, which is notoriously difficult to accomplish in a general model. Alternatively, the approach in this paper can be viewed as a nontrivial extension of the more recent transmission capacity line of work - all of which is singlehop, single transmission, and not end-to-end – to a multihop, end-to-end setting where retransmissions are allowed.

APPENDIX

PROOF OF LEMMA 1

Fix a positive integer A and $p \in [0,1]$. Define $T(M) = T_M \sim \operatorname{Pascal}(M,p)$ as the number of trials required for M

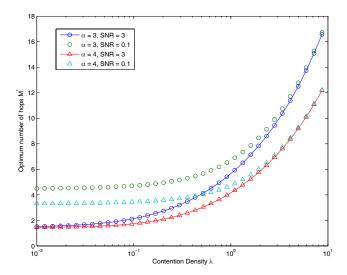


Fig. 5. The optimal number of hops M^* vs. contention density λ . Perhaps surprisingly, more hops should be taken for $\alpha=3$ than $\alpha=4$. Note that in practice M^* would be rounded to an integer value.

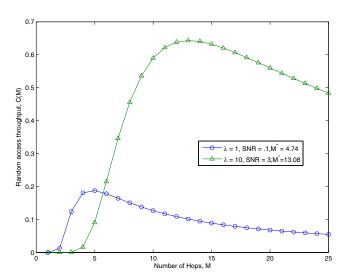


Fig. 6. The random access transport capacity upper bound is plotted vs. the number of hops M. There is a clear optimum near the derived M^{st} .

successes, and $S_A \sim \text{Bin}(A, p)$ as the number of successes in A trials. To prove the lemma it suffices to show $f(M) \geq 0$ for all $M = 0, \ldots, A$, where

$$f(M) := p\mathbb{E}[T_M \wedge A] - M\mathbb{P}(T_M < A). \tag{35}$$

The inequality is trivially true for M > A and M = 0, and is straightforward to show for M = 1 and M = A. We first prove some key relationships for binomial random variables, for $M = 0, \ldots, A - 1$.

$$p \sum_{n=M}^{A} \mathbb{P}(S_n = M) = \mathbb{P}(S_{A+1} \ge M+1)$$
(36)

$$\mathbb{P}(S_A \le M-1) = (1-p)\mathbb{P}(S_{A-1} \le M-1) + p\mathbb{P}(S_{A-1} \le M-2)$$
(37)

and

$$(1-p)(M+1)\mathbb{P}(S_A = M+1) = p(A-M)\mathbb{P}(S_A = M)$$
 (38)

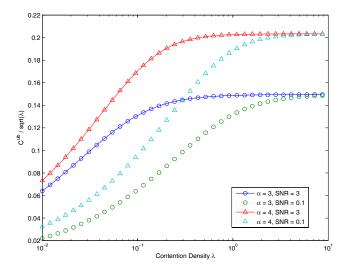


Fig. 7. Normalized random access transport capacity $C^{\mathrm{ub}}/\sqrt{\lambda}$ vs. contention density λ when using $M^*(\lambda)$ hops. The $\sqrt{\lambda}$ scaling law kicks in more quickly at high SNR.

To see (36), use the fact that $p\mathbb{P}(S_n = M) = \mathbb{P}(T_{M+1} = n+1)$ and $\{T_M \leq A\} = \{S_A \geq M\}$ to show:

$$p \sum_{n=M}^{A} \mathbb{P}(S_n = M) = \sum_{n=M}^{A} \mathbb{P}(T_{M+1} = n+1)$$

$$= \mathbb{P}(T_{M+1} \le A+1)$$

$$= \mathbb{P}(S_{A+1} \ge M+1).$$
 (39)

To see (37) simply observe the equality of the events, where X_A indicates success on hop A:

$$\{S_A \le M - 1\} = \{(S_{A-1} \le M - 1) \cap (X_A = 0) \cup (S_{A-1} \le M - 2) \cap (X_A = 1)\}.$$
(40)

To see (38) use the "mixed product" identity: $(M+1)\binom{A}{M+1} = (A-M)\binom{A}{M}$. That is, with D as the difference of the two sides in (38):

$$D \equiv (1-p)(M+1)\mathbb{P}(S_A = M+1) - p(A-M)\mathbb{P}(S_A = M)$$

$$= (1-p)(M+1)\binom{A}{M+1}p^{M+1}(1-p)^{A-M-1} - p(A-M)\binom{A}{M}p^{M}(1-p)^{A-M}$$

$$= p^{M+1}(1-p)^{A-M}((M+1)\binom{A}{M+1}) - (A-M)\binom{A}{M}) = 0$$
(41)

Using (36) we have the following development for f(M):

$$f(M) \equiv p\mathbb{E}[T_M \wedge A] - M\mathbb{P}(T_M \leq A)$$

$$= p\left(\sum_{n=M}^{A} n\mathbb{P}(T_M = n) + A\mathbb{P}(T_M > A)\right) - M\mathbb{P}(T_M \leq A)$$

$$= p^2 \sum_{n=M}^{A} n\mathbb{P}(S_{n-1} = M - 1) + M\mathbb{P}(S_{n-1} =$$

$$pA(1 - \mathbb{P}(T_M \le A)) - M\mathbb{P}(T_M \le A)$$

$$= pA + Mp \sum_{n=M}^{A} \mathbb{P}(S_n = M) - (pA + M)\mathbb{P}(T_M \le A)$$

$$= pA + M\mathbb{P}(S_{A+1} \ge M + 1) - (pA + M)\mathbb{P}(S_A \ge M)$$

$$= (pA + M)\mathbb{P}(S_A \le M - 1) - M\mathbb{P}(S_{A+1} \le M)$$
(42)

We will prove $f(M) \geq 0$ by showing that $\Delta(M) \equiv f(M+1) - f(M) \geq 0$ for all $M=0,\ldots,A-1$. Combined with f(0)=0, this immediately yields that $f(M) \geq 0$ for all $M=0,\ldots,A$, establishing the upper bound. Consider the difference $\Delta(M) \equiv f(M+1) - f(M)$ and apply (37) twice:

$$\Delta(M) = [(pA + M + 1)\mathbb{P}(S_A \le M) - (M+1)\mathbb{P}(S_{A+1} \le M+1)] - (pA + M)\mathbb{P}(S_A \le M-1) - M\mathbb{P}(S_{A+1} \le M)]$$

$$= [(pA + M + 1)\mathbb{P}(S_A \le M) - (M+1)((1-p)\mathbb{P}(S_A \le M+1) + p\mathbb{P}(S_A \le M))] - [(pA + M)\mathbb{P}(S_A \le M-1) - M((1-p)\mathbb{P}(S_A \le M) + p\mathbb{P}(S_A \le M-1))]$$

$$= ((1-p)(2M+1) + pA)\mathbb{P}(S_A \le M-1) - ((1-p)M + pA)\mathbb{P}(S_A \le M-1) - ((1-p)(M+1))\mathbb{P}(S_A \le M+1)$$
 (43)

Now use the easy facts that:

$$\mathbb{P}(S_A \le M - 1) = \mathbb{P}(S_A \le M) - \mathbb{P}(S_A = M)$$

$$\mathbb{P}(S_A \le M + 1) = \mathbb{P}(S_A \le M) + \mathbb{P}(S_A = M + 1)(44)$$

Substitution of (44) gives:

$$\Delta(M) = ((1-p)(2M+1)+pA) \mathbb{P}(S_A \leq M) - ((1-p)M+pA)$$

$$[\mathbb{P}(S_A \leq M) - \mathbb{P}(S_A = M)] - ((1-p)(M+1))$$

$$[\mathbb{P}(S_A \leq M) + \mathbb{P}(S_A = M+1)]$$

$$= ((1-p)M+pA)\mathbb{P}(S_A = M) - (1-p)(M+1)\mathbb{P}(S_A = M+1)$$
(45)

Apply (38) to the previous equation

$$\Delta(M) = ((1-p)M + pA)\mathbb{P}(S_A = M) - (1-p)(M+1)\mathbb{P}(S_A = M+1)$$

$$= ((1-p)M + pA)\mathbb{P}(S_A = M) - (1-p)(M+1)\frac{p(A-M)}{(1-p)(M+1)}\mathbb{P}(S_A = M)$$

$$= \mathbb{P}(S_A = M)(((1-p)M + pA) - p(A-M))$$

$$= \mathbb{P}(S_A = M)(M - pM + pA - pA + pM)$$

$$= M\mathbb{P}(S_A = M) \ge 0$$
(46)

And the proof is completed.

PROOF OF COROLLARY 2

For the $D\geq 0$ case, a necessary condition on λ and the transmit power can be formulated by inserting $k_1=\frac{\beta\eta}{\rho R^{-\alpha}}=\frac{\beta}{\mathrm{SNR}}$ and $k_2=\lambda\beta^{2/\alpha}K_\alpha R^2$ to get

$$\lambda \le \left(\frac{\eta}{\rho}\right)^{\frac{2}{3}} \left(\frac{3}{2}\right)^{\frac{5}{3}} \frac{1}{K_3} \Rightarrow \frac{\rho}{\eta} \le \sqrt{\left(\frac{3}{2}\right)^5 \frac{1}{K_3^3 \lambda^3}}.$$
 (47)

The roots of such a 3rd order polynomial consist of 1 real and 2 complex roots. The real root is given by

$$M = \left(\frac{3k_1}{2} + \sqrt{D}\right)^{\frac{1}{3}} + \left(\frac{3k_1}{2} - \sqrt{D}\right)^{\frac{1}{3}} \tag{48}$$

which results in (17).

When D < 0 there exist three distinct real roots. The necessary conditions (47) are simply the converse of (47), but the polynomial solution requires some trigonometric calculations. Define

$$\zeta = \frac{2}{3}\sqrt{\frac{2k_2^3}{3}}, \quad \cos\phi = \frac{3k_1}{2\zeta} \Rightarrow \phi = \arccos\left(\frac{3k_1}{2\zeta}\right), \quad (49)$$

then the three possible solutions are

$$y_1 = 2\zeta^{\frac{1}{3}}\cos\left(\frac{\phi}{3}\right) \tag{50}$$

$$y_2 = 2\zeta^{\frac{1}{3}}\cos\left(\phi + \frac{2\pi}{3}\right) \tag{51}$$

$$y_3 = 2\zeta^{\frac{1}{3}}\cos\left(\phi + \frac{4\pi}{3}\right). \tag{52}$$

For these three real roots, Vieta's Theorem states that for a 3rd order polynomial $a_3y^3+a_2y^2+a_1y+a_0$ that the roots will satisfy $y_1y_2y_3=-\frac{a_0}{a_3}$, which gives from (16) that

$$y_1 y_2 y_3 = 3k_1 \Rightarrow y_1 y_2 y_3 > 0.$$
 (53)

Thus the roots must either be all positive or comprise one positive and two negative. They cannot all be positive since $y_1y_2+y_1y_3+y_2y_3=0$, also a consequence of Vieta's Theorem. Hence, there is a single positive root, which is y_1 , and by expanding ζ and ϕ can be expressed as $M^*=y_1$, given in (19).

PROOF OF COROLLARY 3

The polynomial for $\alpha = 4$ becomes

$$M^4 - 2k_2M^2 - 4k_1 = 0. (54)$$

Using a dummy variable for M^2 , this can be easily solved using the quadratic formula to give

$$M^*(4) = \pm \beta^{\frac{1}{4}} R \sqrt{\lambda^{\frac{\pi^2}{2}} \pm \sqrt{\lambda^2 \frac{\pi^4}{4} + \frac{4\eta}{\rho}}},$$
 (55)

of which only the solution given in (20) is both positive and real.

REFERENCES

- [1] P. Gupta and P. Kumar, "The capacity of wireless networks," *IEEE Trans. Inf. Theory*, vol. 46, no. 2, pp. 388-404, Mar. 2000.
- [2] M. Grossglauser and D. Tse, "Mobility increases the capacity of ad-hoc wireless networks," *IEEE/ACM Trans. Networking*, vol. 10, no. 4, pp. 477-86, Aug. 2002.
- [3] R. Negi and A. Rajeswaran, "Capacity of power constrained ad-hoc networks," in *Proc. IEEE INFOCOM*, vol. 1, Mar. 2004, pp. 443-53.
- [4] A. Ozgur, O. Leveque, and D. Tse, "Hierarchical cooperation achieves optimal capacity scaling in ad hoc networks," *IEEE Trans. Inf. Theory*, vol. 53, no. 10, pp. 3549-72, Oct. 2007.
- [5] F. Xue and P. R. Kumar, "Scaling laws for ad hoc wireless networks: an information theoretic approach," *Foundations Trends Netw.*, vol. 1, no. 2, pp. 145-270, 2006.
- [6] S. Toumpis and A. J. Goldsmith, "Large wireless networks under fading, mobility, and delay constraints," in *Proc. IEEE INFOCOM*, Hong Kong, Mar. 2004.
- [7] O. Leveque and I. E. Teletar, "Information-theoretic upper bounds on the capacity of large extended ad hoc wireless networks," *IEEE Trans. Inf. Theory*, pp. 858-65, Mar. 2005.
- [8] M. Franceschetti, M. Migliore, and P. Minero, "The capacity of wireless networks: information-theoretic and physical limits," *IEEE Trans. Inf. Theory*, vol. 55, no. 8, pp. 3413-24, Aug. 2009.
- [9] U. Niesen, P. Gupta, and D. Shah, "On capacity scaling of arbitrary wireless networks," *IEEE Trans. Inf. Theory*, vol. 55, no. 9, pp. 3959-3982, Sep. 2009.
- [10] L. Xie and P. R. Kumar, "A network information theory for wireless communication: scaling laws and optimal operation," *IEEE Trans. Inf. Theory*, pp. 748-67, May 2004.
- [11] F. Xue, L. Xie, and P. R. Kumar, "The transport capacity of wireless networks over fading channels," *IEEE Trans. Inf. Theory*, pp. 834-47, Mar 2005
- [12] G. Mergen and L. Tong, "Stability and capacity of regular wireless networks," *IEEE Trans. Inf. Theory*, vol. 51, no. 6, pp. 1938-53, June 2005.
- [13] S. Weber, X. Yang, J. G. Andrews, and G. de Veciana, "Transmission capacity of wireless ad hoc networks with outage constraints," *IEEE Trans. Inf. Theory*, vol. 51, no. 12, pp. 4091-4102, Dec. 2005.
- [14] S. Weber, J. G. Andrews, and N. Jindal, "The effect of fading, channel inversion, and threshold scheduling on ad hoc networks," *IEEE Trans. Inf. Theory*, vol. 53, no. 11, pp. 4127-49, Nov. 2007.
- [15] —, "A tutorial on transmission capacity," IEEE. Trans. Commun., submitted. [Online]. Available: arxiv.org/abs/0809.0016.
- [16] D. Stoyan, W. Kendall, and J. Mecke, Stochastic Geometry and its Applications, 2nd edition. John Wiley and Sons, 1996.
- [17] M. Haenggi, J. G. Andrews, F. Baccelli, O. Dousse, and M. Franceschetti, "Stochastic geometry and random graphs for the analysis and design of wireless networks," *IEEE J. Sel. Areas Commun.*, vol. 27, no. 7, pp. 1029-46, Sep. 2009.
- [18] K. Stamatiou, J. G. Proakis, and J. R. Zeidler, "Information efficiency of ad hoc networks with FH-MIMO transceivers," in *Proc. IEEE Intl. Conf. Commun.*, Glasgow, Scotland, June 2007.
- [19] J. G. Andrews, S. Weber, and M. Haenggi, "Ad hoc networks: to spread or not to spread?" *IEEE Commun. Mag.*, vol. 45, no. 12, pp. 84-91, Dec. 2007.
- [20] S. Weber, J. G. Andrews, X. Yang, and G. de Veciana, "Transmission capacity of wireless ad hoc networks with successive interference cancellation," *IEEE Trans. Inf. Theory*, vol. 53, no. 8, pp. 2799-2814, Aug. 2007
- [21] J. Blomer and N. Jindal, "Transmission capacity of wireless ad hoc networks: successive interference cancellation vs. joint detection," in Proc. IEEE Intl. Conf. Commun., Dresden, Germany, June 2009, pp. 15
- [22] A. Hunter, J. G. Andrews, and S. Weber, "The transmission capacity of ad hoc networks with spatial diversity," *IEEE Trans. Wireless Commun.*, vol. 7, no. 12, pp. 5058-71, Dec. 2008.
- [23] K. Stamatiou, J. G. Proakis, and J. R. Zeidler, "Evaluation of MIMO techniques in frequency hopped-multi-access ad hoc networks," in *Proc. IEEE Globecom*, Washington, DC, Nov. 2007.
- [24] R. Louie, I. B. Collings, and M. R. McKay, "Analysis of dense ad hoc networks with spatial diversity," in *Proc. IEEE Globecom*, Washington, DC, Nov. 2007, pp. 1253-1257.
- [25] ——, "On the use of multiple antennas to reduce MAC layer coordination in ad hoc networks," in *Proc. IEEE Intl. Conf. Commun.*, Glasgow, Scotland, June 2008, pp. 4554-4558.

- [26] C. Yin, L. Gao, and S. Cui, "Scaling laws for overlaid wireless networks: a cognitive radio network vs. a primary network," submitted to *IEEE/ACM Trans. Networking*, available at arxiv:0805.1209.
- [27] A. Ghasemi and E. Sousa, "Interference aggregation in spectrum-sensing cognitive wireless networks," *IEEE J. Sel. Topics Signal Process.*, vol. 2, no. 1, pp. 41-56, Feb. 2008.
- [28] K. Huang, V. K. N. Lau, and Y. Chen, "Spectrum sharing between cellular and mobile ad hoc networks: transmission-capacity trade-off," *IEEE J. Sel. Areas Commun.*, pp. 1256-67, Sep. 2009.
- [29] N. Jindal, J. G. Andrews, and S. Weber, "Bandwidth partitioning in decentralized wireless networks," *IEEE Trans. Wireless Commun.*, vol. 7, no. 12, pp. 5408-19, Dec. 2008.
- [30] M. Sikora, J. N. Laneman, M. Haenggi, D. J. Costello, and T. Fuja, "Bandwidth- and power-efficient routing in linear wireless networks," special joint issue, *IEEE Trans. Inf. Theory* and *IEEE Trans. Networking*, pp. 2624-33, June 2006.
- [31] O. Oyman and S. Sandhu, "A Shannon-theoretic perspective on fading multihop networks," in *Proc. Conf. Inf. Sciences Syst. (CISS)*, Princeton, NJ, Mar. 2006, pp. 525-30.
- [32] M. Haenggi and D. Puccinelli, "Routing in ad hoc networks: a case for long hops," *IEEE Commun. Mag.*, vol. 43, no. 10, pp. 93-101, Oct. 2005.
- [33] K. Stamatiou, F. Rossetto, M. Haenggi, T. Javidi, J. R. Zeidler, and M. Zorzi, "A delay-minimizing routing strategy for wireless multihop networks," in *Workshop Spatial Stochastic Models Wireless Netw.* (SPASWIN), Seoul, Korea, June 2009.
- [34] H. Inaltekin, M. Chiang, H. V. Poor, and S. Wicker, "The behavior of unbounded path-loss models and the effect of singularity on computed network characteristics," *IEEE J. Sel. Areas Commun.*, vol. 27, no. 7, pp. 1078-92, Sep. 2009.
- [35] F. Baccelli, B. Blaszczyszyn, and P. Muhlethaler, "An Aloha protocol for multihop mobile wireless networks," *IEEE Trans. Inf. Theory*, pp. 421-36, Feb. 2006.
- [36] R. K. Ganti and M. Haenggi, "Interference and outage in clustered wireless ad hoc networks," *IEEE Trans. Inf. Theory*, vol. 55, no. 9, pp. 4067-4086, 2009.



Jeffrey G. Andrews (S'98, M'02, SM'06) received the B.S. in Engineering with High Distinction from Harvey Mudd College in 1995, and the M.S. and Ph.D. in Electrical Engineering from Stanford University in 1999 and 2002, respectively. He is an Associate Professor in the Department of Electrical and Computer Engineering at the University of Texas at Austin, and the Director of the Wireless Networking and Communications Group (WNCG). He developed Code Division Multiple Access (CDMA) systems at Qualcomm from 1995 to 1997, and has

consulted for the WiMAX Forum, Clearwire, Microsoft, Apple, Palm, ADC, and NASA.

Dr. Andrews is co-author of two books, Fundamentals of WiMAX (Prentice-Hall, 2007) and Fundamentals of LTE (Prentice-Hall, 2010), and holds the Earl and Margaret Brasfield Endowed Fellowship in Engineering at UT Austin, where he received the ECE department's first annual High Gain award for excellence in research. He is a Senior Member of the IEEE, and served as an associate editor for the IEEE Transactions on Wireless Communications from 2004-2008. Dr. Andrews received the National Science Foundation CAREER award in 2007 and is the Principal Investigator of a 9 university team of 12 faculty in DARPA's Information Theory for Mobile Ad Hoc Networks program. He has been co-author of four best paper award winning papers, two at IEEE Globecom (2006 and 2009), one at Asilomar (2008), and the 2010 IEEE Communications Society Best Tutorial Paper Award for [17]. His research interests are in communication theory, information theory, and stochastic geometry applied to wireless ad hoc, femtocell and cellular networks.



Steven Weber (M'03) received his B.S. degree in 1996 from Marquette University in Milwaukee, WI, and his M.S. and Ph.D. degrees from The University of Texas at Austin in 1999 and 2003 respectively. He joined the Department of Electrical and Computer Engineering at Drexel University in 2003 where he is currently an associate professor. His research interests are centered around mathematical modeling of computer and communication networks, specifically streaming multimedia and ad hoc networks.



Marios Kountouris (S'04-M'08) received the Dipl.-Ing. in Electrical and Computer Engineering from the National Technical University of Athens, Greece, in 2002 and the M.S. and Ph.D. degrees in Electrical Engineering from the Ecole Nationale Supérieure des Télécommunications (Telecom Paris-Tech), France, in 2004 and 2008, respectively. His doctoral research was carried out at Eurecom Institute, France, and it was funded by Orange Labs, France. From February 2008 to May 2009, he has been with the Department of Electrical and Com-

puter Engineering at The University of Texas at Austin, USA, as a postdoctoral research associate, working on wireless ad hoc networks under DARPA's ITMANET program. Since June 2009 he has been with the Department of Telecommunications at SUPELEC (ESE), France where he is currently an Assistant Professor. His research interests include multiuser MIMO communications, wireless ad hoc networks, cross-layer optimization and dynamic resource allocation, and network information theory. He is a co-recipient of the Best Paper Award in Communication Theory Symposium at the IEEE Globecom conference in 2009. He is a Member of the IEEE and a Professional Engineer of the Technical Chamber of Greece.



Martin Haenggi (S'95, M'99, SM'04) is an Associate Professor of Electrical Engineering at the University of Notre Dame, Indiana, USA. He received the Dipl. Ing. (M.Sc.) and Ph.D. degrees in electrical engineering from the Swiss Federal Institute of Technology in Zurich (ETHZ) in 1995 and 1999, respectively. After a postdoctoral year at the Electronics Research Laboratory at the University of California in Berkeley, he joined the faculty of the electrical engineering department at the University of Notre Dame in 2001. In 2007/08, he spent a

Sabbatical Year at the University of California at San Diego (UCSD). For both his M.Sc. and his Ph.D. theses, he was awarded the ETH medal, and he received a CAREER award from the U.S. National Science Foundation in 2005. He served as a member of the Editorial Board of the ELSEVIER JOURNAL OF AD HOC NETWORKS from 2005-2008 and as a Distinguished Lecturer for the IEEE Circuits and Systems Society in 2005/06. Presently he is an Associate Editor the IEEE TRANSACTIONS ON MOBILE COMPUTING and the ACM TRANSACTIONS ON SENSOR NETWORKS. He co-authored (with Radha K. Ganti) the monograph *Interference in Large Wireless Networks*, published in the Foundations and Trends in Networking Series, NOW Publishers, 2009. He received the 2010 IEEE Communications Society Best Tutorial Paper Award for [17]. His scientific interests include networking and wireless communications, with an emphasis on ad hoc and sensor networks.